.-online.com antibodies

# Datasheet for ABIN1078041 anti-FKBP1B antibody (AA 2-108)

3 Images



### Overview

Quantity:	100 µL
Target:	FKBP1B
Binding Specificity:	AA 2-108
Reactivity:	Human
Host:	Rabbit
Clonality:	Polyclonal
Application:	Western Blotting (WB), Immunohistochemistry (IHC), Immunocytochemistry (ICC)

## Product Details

Immunogen:	FKBP1B (Gly2-Glu108)
lsotype:	lgG
Specificity:	The antibody is a rabbit polyclonal antibody raised against FKBP1B. It has been selected for its ability to recognize FKBP1B in immunohistochemical staining and western blotting.
Purification:	Antigen-specific affinity chromatography


## Target Details

Target:	FKBP1B
Alternative Name:	FK506 Binding Protein 1B (FKBP1B) (FKBP1B Products)
Background:	Alternative Names: FKBP12.6, FKBP1L, FKBP9, OTK4, PKBP1L, Rotamase, 12.6 kDa FK506-
	binding protein, Immunophilin FKBP12.6, Peptidyl-prolyl cis-trans isomerase FKBP1B

Order at www.antibodies-online.com | www.antikoerper-online.de | www.anticorps-enligne.fr | www.antibodies-online.cn International: +49 (0)241 95 163 153 | USA & Canada: +1 877 302 8632 | support@antibodies-online.com Page 1/3 | Product datasheet for ABIN1078041 | 09/12/2023 | Copyright antibodies-online. All rights reserved.

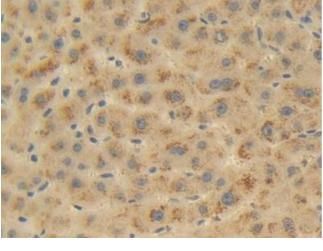
Target Details	
Pathways:	Hormone Transport, Negative Regulation of Hormone Secretion, Negative Regulation of Transporter Activity
Application Details	
Application Notes:	<ul> <li>Western blotting: 1:50-400 Immunocytochemistry in formalin fixed cells: 1:50-500 Immunohistochemistry in formalin fixed frozen section: 1:50-500 Immunohistochemistry in paraffin section: 1:10-100 Enzyme-linked Immunosorbent Assay: 1:100-1:5000 Optimal working dilutions must be determined by end user.</li> </ul>
Comment:	The thermal stability is described by the loss rate. The loss rate was determined by accelerated thermal degradation test, that is, incubate the protein at 37&degC for 48h, and no obvious degradation and precipitation were observed. The loss rate is less than 5% within the expiration date under appropriate storage condition.
Restrictions:	For Research Use only
Handling	
Format:	Liquid
Concentration:	Lot specific
Buffer:	PBS, pH 7.4, containing 0.02 % Sodium azide, 50 % glycerol.
Preservative:	Sodium azide
Precaution of Use:	WARNING: Reagents contain sodium azide. Sodium azide is very toxic if ingested or inhaled. Avoid contact with skin, eyes, or clothing. Wear eye or face protection when handling. If skin or eye contact occurs, wash with copious amounts of water. If ingested or inhaled, contact a physician immediately. Sodium azide yields toxic hydrazoic acid under acidic conditions. Dilute azide-containing compounds in running water before discarding to avoid accumulation of potentially explosive deposits in lead or copper plumbing.
Handling Advice:	Avoid repeated freeze-thaw cycles.
Storage:	4 °C
Storage Comment:	Store at 2-8 °C for one month. Aliquot and store at -80 °C for 12 months.
Expiry Date:	12 months

Order at www.antibodies-online.com | www.antikoerper-online.de | www.anticorps-enligne.fr | www.antibodies-online.cn International: +49 (0)241 95 163 153 | USA & Canada: +1 877 302 8632 | support@antibodies-online.com Page 2/3 | Product datasheet for ABIN1078041 | 09/12/2023 | Copyright antibodies-online. All rights reserved.



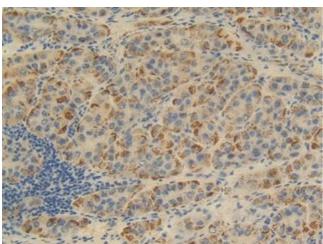
## Western Blotting

#### Image 1.



#### Immunohistochemistry

**Image 2.** Used in DAB staining on fromalin fixed paraffinembedded Liver tissue



#### Immunohistochemistry

**Image 3.** DAB staining on IHC-P; Samples: Human Liver cancer Tissue

Order at www.antibodies-online.com | www.antikoerper-online.de | www.anticorps-enligne.fr | www.antibodies-online.cn International: +49 (0)241 95 163 153 | USA & Canada: +1 877 302 8632 | support@antibodies-online.com Page 3/3 | Product datasheet for ABIN1078041 | 09/12/2023 | Copyright antibodies-online. All rights reserved.