antibodies

Datasheet for ABIN1173899 anti-ALOX15 antibody (AA 170-312)

3 Images



Overview

| Quantity: | 100 µL |
|----------------------|--|
| Target: | ALOX15 |
| Binding Specificity: | AA 170-312 |
| Reactivity: | Human |
| Host: | Rabbit |
| Clonality: | Polyclonal |
| Application: | Western Blotting (WB), Immunohistochemistry (IHC), Immunocytochemistry (ICC) |

Product Details

| Immunogen: | ALOX15 (Lys170-Leu312) |
|---------------|--|
| lsotype: | lgG |
| Specificity: | The antibody is a rabbit polyclonal antibody raised against ALOX15. It has been selected for its ability to recognize ALOX15 in immunohistochemical staining and western blotting. |
| Purification: | Antigen-specific affinity chromatography |


Target Details

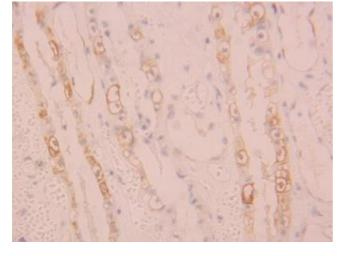
| Target: | ALOX15 |
|-------------------|--|
| Alternative Name: | Arachidonate-15-Lipoxygenase (ALOX15) (ALOX15 Products) |
| Background: | Alternative Names: LOX15, 15-LOX2, 15-LOX1, 15-LOX, 12-LOX, ALOX15, 15-LO, 15-LPG, LOG15, Lipoxygenase 15, Arachidonate 12-lipoxygenase, leukocyte-type, Arachidonate omega-6 lipoxygenase |

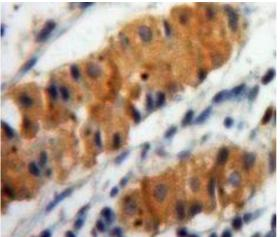
Order at www.antibodies-online.com | www.antikoerper-online.de | www.anticorps-enligne.fr | www.antibodies-online.cn International: +49 (0)241 95 163 153 | USA & Canada: +1 877 302 8632 | support@antibodies-online.com Page 1/3 | Product datasheet for ABIN1173899 | 09/12/2023 | Copyright antibodies-online. All rights reserved.

| Target Details | |
|---------------------|---|
| Pathways: | Regulation of Actin Filament Polymerization |
| Application Details | |
| Application Notes: | Western blotting: 1:50-400 Immunocytochemistry in formalin fixed cells: 1:50-500 Immunohistochemistry in formalin fixed frozen section: 1:50-500 Immunohistochemistry in paraffin section: 1:10-100 Enzyme-linked Immunosorbent Assay: 1:100-1:5000 Optimal working dilutions must be determined by end user. |
| Comment: | The thermal stability is described by the loss rate. The loss rate was determined by accelerated |
| | thermal degradation test, that is, incubate the protein at 37°C for 48h, and no obvious degradation and precipitation were observed. The loss rate is less than 5% within the expiration |
| | date under appropriate storage condition. |
| Restrictions: | For Research Use only |
| Handling | |
| Format: | Liquid |
| Concentration: | Lot specific |
| Buffer: | PBS, pH 7.4, containing 0.02 % Sodium azide, 50 % glycerol. |
| Preservative: | Sodium azide |
| Precaution of Use: | WARNING: Reagents contain sodium azide. Sodium azide is very toxic if ingested or inhaled. Avoid contact with skin, eyes, or clothing. Wear eye or face protection when handling. If skin or eye contact occurs, wash with copious amounts of water. If ingested or inhaled, contact a physician immediately. Sodium azide yields toxic hydrazoic acid under acidic conditions. Dilute azide-containing compounds in running water before discarding to avoid accumulation of potentially explosive deposits in lead or copper plumbing. |
| Handling Advice: | Avoid repeated freeze-thaw cycles. |
| Storage: | 4 °C |
| Storage Comment: | Store at 2-8 °C for one month. Aliquot and store at -80 °C for 12 months. |
| Expiry Date: | 12 months |

Images







Western Blotting

Image 1.

Immunohistochemistry

Image 2. DAB staining on IHC-P; Samples: Human Kidney Tissue

Immunohistochemistry

Image 3. Used in DAB staining on fromalin fixed paraffinembedded Stomach tissue

Order at www.antibodies-online.com | www.antikoerper-online.de | www.anticorps-enligne.fr | www.antibodies-online.cn International: +49 (0)241 95 163 153 | USA & Canada: +1 877 302 8632 | support@antibodies-online.com Page 3/3 | Product datasheet for ABIN1173899 | 09/12/2023 | Copyright antibodies-online. All rights reserved.