antibodies - online.com







anti-SV2A antibody (AA 2-17)





()	1 /	\sim	KI /	110	Νę
	1//	\vdash	I \/	1 ←	٠// ٢

Quantity:	100 μL
Target:	SV2A
Binding Specificity:	AA 2-17
Reactivity:	Human, Rat, Mouse
Host:	Guinea Pig
Clonality:	Polyclonal
Application:	Western Blotting (WB), Immunocytochemistry (ICC)
Product Datails	

Product Details

Immunogen:	Synthetic peptide EEGFRDRAAFIRGAKD (aa 2-17 in human) coupled to key-hole limpet	
	hemocyanin via an added N-terminal cysteine residue.	
Specificity:	Specific for SV2 A.	
Purification:	antiserum	

Target Details

Target:	SV2A
Alternative Name:	SV2 A (SV2A Products)

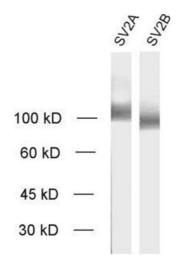
Application Details

Application Notes:	WB: 1 : 1000 (AP staining)
	IP: not tested yet

Application Details

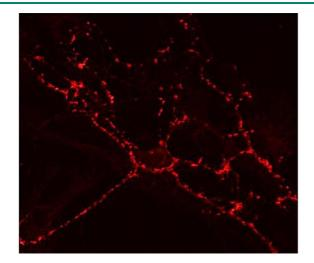
	ICC: 1:100 up to 1:500 IHC: not tested yet	
Comment:	SV2 aggregates after boiling, making it necessary to run SDS-PAGE only with non-boiled samples.	
Restrictions:	For Research Use only	
Handling		
Format:	Liquid	
Buffer:	PBS	
Handling Advice:	Crude antisera are more robust than monoclonals. With anti-microbials added, they may be stored at 4 °C. Serum does not contain active proteases, in fact, serum itself contains a powerful cocktail of protease inhibitors. Frozen storage (-20 °C),however, is preferable.	
Storage:	4 °C/-20 °C	
Storage Comment:	Unlabeled antibodies are stable in this form without loss of quality at ambient temperatures for several weeks or even months. They can be stored at 4 °C for several years.	

Validation report #029836 for Western Blotting (WB)



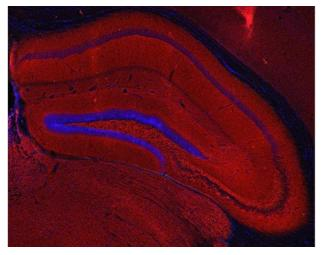
Western Blotting

Image 1. dilution: 1 : 1000, sample: crude synaptic vesicle fraction of rat brain (LP2)



Immunocytochemistry

Image 2. Indirect immunostaining of cultured hippocampus neurons (dilution 1 : 200).



Immunohistochemistry

Image 3. Indirect immunostaining of PFA fixed mouse hippocampus section (dilution 1 : 200; red). Nuclei have been visualized by DAPI staining (blue).

Please check the product details page for more images. Overall 4 images are available for ABIN1742256.