# antibodies - online.com







# anti-MYT1 antibody (Ser83)





| $\sim$ |     |       | rview |    |  |
|--------|-----|-------|-------|----|--|
| ( )    | 1// | r\/   |       | ١٨ |  |
| $\cup$ | VC  | , I V |       | ٧١ |  |

| Polyclonal   |  |  |
|--|--|--|
| This MYT1 antibody is un-conjugated  |  |  |
|  |  |  |
|  |  |  |
| The antiserum was produced against synthesized non-phosphopeptide derived from human |  |  |
|  |  |  |
|  |  |  |
| ography using  |  |  |
|  |  |  |
|  |  |  |
|  |  |  |
|  |  |  |
|  |  |  |
|  |  |  |

# **Target Details**

Pathways:

Cell Division Cycle

# **Application Details**

Restrictions:

For Research Use only

# Handling


Storage:

-20 °C

Storage Comment:


Aliquot and store at -20 °C. Avoid repeated freeze/thaw cycles.

# **Images**




# **Western Blotting**

Image 1.



# **Western Blotting**

Image 2.



# **Western Blotting**

**Image 3.** Western blot analysis of extracts from HeLa cells, using MYT1 (epitope around residue 83) antibody.