-online.com antibodies

# Datasheet for ABIN1858926 anti-FUCA1 antibody (AA 170-420)

2 Images



#### Overview

Quantity:	100 µL
Target:	FUCA1
Binding Specificity:	AA 170-420
Reactivity:	Rat
Host:	Rabbit
Clonality:	Polyclonal
Conjugate:	This FUCA1 antibody is un-conjugated
Application:	Western Blotting (WB), Immunohistochemistry (IHC), Immunocytochemistry (ICC)

## Product Details

Immunogen:	FUCa1 (Lys170-Leu420)
Isotype:	IgG
Specificity:	The antibody is a rabbit polyclonal antibody raised against FUCa1. It has been selected for its ability to recognize FUCa1 in immunohistochemical staining and western blotting.
Purification:	Antigen-specific affinity chromatography

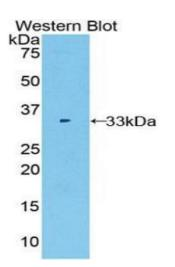
### Target Details

Target:	FUCA1
Alternative Name:	Fucosidase Alpha L1, Tissue (FUCa1) (FUCA1 Products)
Background:	Alternative Names: A-FU, aFU, Alpha-L-Fucosidase, Alpha-L-fucoside fucohydrolase 1

Order at www.antibodies-online.com | www.antikoerper-online.de | www.anticorps-enligne.fr | www.antibodies-online.cn International: +49 (0)241 95 163 153 | USA & Canada: +1 877 302 8632 | support@antibodies-online.com Page 1/3 | Product datasheet for ABIN1858926 | 01/15/2024 | Copyright antibodies-online. All rights reserved.

Target Details	
Pathways:	Glycosaminoglycan Metabolic Process
Application Details	
Application Notes:	<ul> <li>Western blotting: 1:50-400 Immunocytochemistry in formalin fixed cells: 1:50-500 Immunohistochemistry in formalin fixed frozen section: 1:50-500 Immunohistochemistry in paraffin section: 1:10-100 Enzyme-linked Immunosorbent Assay: 1:100-1:5000 Optimal working dilutions must be determined by end user.</li> </ul>
Comment:	The thermal stability is described by the loss rate. The loss rate was determined by accelerated
	thermal degradation test, that is, incubate the protein at 37&degC for 48h, and no obvious
	degradation and precipitation were observed. The loss rate is less than 5% within the expiration
	date under appropriate storage condition.
Restrictions:	For Research Use only
Handling	
Format:	Liquid
Concentration:	Lot specific
Buffer:	PBS, pH 7.4, containing 0.02 % Sodium azide, 50 % glycerol.
Preservative:	Sodium azide
Precaution of Use:	WARNING: Reagents contain sodium azide. Sodium azide is very toxic if ingested or inhaled.
	Avoid contact with skin, eyes, or clothing. Wear eye or face protection when handling. If skin or
	eye contact occurs, wash with copious amounts of water. If ingested or inhaled, contact a
	physician immediately. Sodium azide yields toxic hydrazoic acid under acidic conditions. Dilute
	azide-containing compounds in running water before discarding to avoid accumulation of
	potentially explosive deposits in lead or copper plumbing.
Handling Advice:	Avoid repeated freeze-thaw cycles.
Storage:	4 °C
Storage Comment:	Store at 2-8 °C for one month. Aliquot and store at -80 °C for 12 months.
Expiry Date:	12 months

Order at www.antibodies-online.com | www.antikoerper-online.de | www.anticorps-enligne.fr | www.antibodies-online.cn International: +49 (0)241 95 163 153 | USA & Canada: +1 877 302 8632 | support@antibodies-online.com Page 2/3 | Product datasheet for ABIN1858926 | 01/15/2024 | Copyright antibodies-online. All rights reserved.




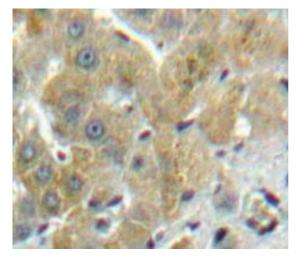


Image 1.

#### Immunohistochemistry

**Image 2.** Used in DAB staining on fromalin fixed paraffinembedded Liver tissue



Order at www.antibodies-online.com | www.antikoerper-online.de | www.anticorps-enligne.fr | www.antibodies-online.cn International: +49 (0)241 95 163 153 | USA & Canada: +1 877 302 8632 | support@antibodies-online.com Page 3/3 | Product datasheet for ABIN1858926 | 01/15/2024 | Copyright antibodies-online. All rights reserved.