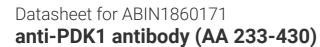
# antibodies -online.com









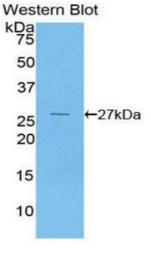
Go to Product page

	$\Theta_{W}$

OVEIVIEW		
Quantity:	100 μL	
Target:	PDK1	
Binding Specificity:	AA 233-430	
Reactivity:	Human	
Host:	Rabbit	
Clonality:	Polyclonal	
Conjugate:	This PDK1 antibody is un-conjugated	
Application:	Western Blotting (WB), Immunohistochemistry (IHC), Immunocytochemistry (ICC)	
Product Details		
Immunogen:	PDK1 (Tyr233-Met430)	
Isotype:	IgG	
Specificity:	The antibody is a rabbit polyclonal antibody raised against PDK1. It has been selected for its ability to recognize PDK1 in immunohistochemical staining and western blotting.	
Purification:	Antigen-specific affinity chromatography	
Target Details		
Target:	PDK1	
Alternative Name:	Pyruvate Dehydrogenase Kinase Isozyme 1 (PDK1) (PDK1 Products)	
Background:	Alternative Names: [Pyruvate dehydrogenase (acetyl-transferring)] kinase isozyme 1,	


# Target Details

	mitochondrial	
Pathways:	PI3K-Akt Signaling, RTK Signaling, Regulation of Carbohydrate Metabolic Process, Hepatitis C, Warburg Effect	
Application Details		
Application Notes:	<ul> <li>Western blotting: 1:50-400 Immunocytochemistry in formalin fixed cells: 1:50-500         Immunohistochemistry in formalin fixed frozen section: 1:50-500 Immunohistochemistry in paraffin section: 1:10-100 Enzyme-linked Immunosorbent Assay: 1:100-1:5000 Optimal working dilutions must be determined by end user.     </li> </ul>	
Comment:	The thermal stability is described by the loss rate. The loss rate was determined by accelerated	
	thermal degradation test, that is, incubate the protein at 37&degC for 48h, and no obvious degradation and precipitation were observed. The loss rate is less than 5% within the expiration date under appropriate storage condition.	
Restrictions:	For Research Use only	
Handling		
Format:	Liquid	
Concentration:	Lot specific	
Buffer:	PBS, pH 7.4, containing 0.02 % Sodium azide, 50 % glycerol.	
Preservative:	Sodium azide	
Precaution of Use:	WARNING: Reagents contain sodium azide. Sodium azide is very toxic if ingested or inhaled. Avoid contact with skin, eyes, or clothing. Wear eye or face protection when handling. If skin or eye contact occurs, wash with copious amounts of water. If ingested or inhaled, contact a physician immediately. Sodium azide yields toxic hydrazoic acid under acidic conditions. Dilute azide-containing compounds in running water before discarding to avoid accumulation of potentially explosive deposits in lead or copper plumbing.	
Handling Advice:	Avoid repeated freeze-thaw cycles.	
Handling Advice: Storage:	Avoid repeated freeze-thaw cycles.  4 °C	



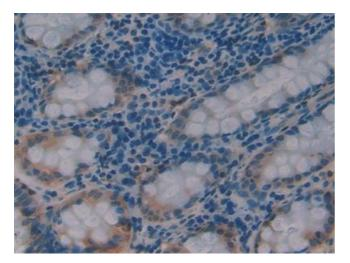
# **Western Blotting**

Image 1.



## **Western Blotting**

**Image 2.** Western Blot; Sample: Rat Liver lysate; Primary Ab: 5μg/ml Rabbit Anti-Human PDK1 Antibody Second Ab: 0.2μg/mL HRP-Linked Caprine Anti-Rabbit IgG Polyclonal Antibody (Catalog: SAA544Rb19)



## **Immunohistochemistry**

**Image 3.** DAB staining on IHC-P; Samples: Human Rectum Tissue