antibodies -online.com





anti-Nischarin antibody (AA 1246-1346)

3 Images




Go to	D		
	Pron	HCL	nane

Quantity:	100 μL
Target:	Nischarin (NISCH)
Binding Specificity:	AA 1246-1346
Reactivity:	Human
Host:	Rabbit
Clonality:	Polyclonal
Application:	Western Blotting (WB), Immunohistochemistry (IHC), Immunocytochemistry (ICC)
Product Details	
Immunogen:	NISCH (Leu1246-Ser1346)
Isotype:	IgG
Specificity:	The antibody is a rabbit polyclonal antibody raised against NISCH. It has been selected for its ability to recognize NISCH in immunohistochemical staining and western blotting.
Purification:	Antigen-specific affinity chromatography
Target Details	
Target:	Nischarin (NISCH)
Abstract:	NISCH Products
Background:	Alternative Names: IRAS, Imidazoline Receptor Candidate, I-1 Receptor Candidate Protein, Imidazoline Receptor Antisera Selected, Imidazoline receptor antisera-selected protein

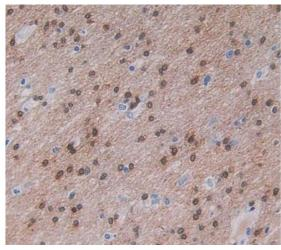
Application Details

10 10 10 10 10 10 10 10 10 10 10 10 10 1			
Application Notes:	Western blotting: 1:50-400 Immunocytochemistry in formalin fixed cells: 1:50-500 Immunohistochemistry in formalin fixed frozen section: 1:50-500 Immunohistochemistry in paraffin section: 1:10-100 Enzyme-linked Immunosorbent Assay: 1:100-1:5000 Optimal working dilutions must be determined by end user.		
Comment:	The thermal stability is described by the loss rate. The loss rate was determined by accelerated		
	thermal degradation test, that is, incubate the protein at 37°C for 48h, and no obvious		
	degradation and precipitation were observed. The loss rate is less than 5% within the expiration		
	date under appropriate storage condition.		
Restrictions:	For Research Use only		
Handling			
Format:	Liquid		
Concentration:	Lot specific		
Buffer:	PBS, pH 7.4, containing 0.02 % Sodium azide, 50 % glycerol.		
Preservative:	Sodium azide		
Precaution of Use:	WARNING: Reagents contain sodium azide. Sodium azide is very toxic if ingested or inhaled. Avoid contact with skin, eyes, or clothing. Wear eye or face protection when handling. If skin or		
	eye contact occurs, wash with copious amounts of water. If ingested or inhaled, contact a		
	physician immediately. Sodium azide yields toxic hydrazoic acid under acidic conditions. Dilute		
	azide-containing compounds in running water before discarding to avoid accumulation of		
	potentially explosive deposits in lead or copper plumbing.		
Handling Advice:	Avoid repeated freeze-thaw cycles.		
Storage:	4 °C		
Storage Comment:	Store at 2-8 °C for one month. Aliquot and store at -80 °C for 12 months.		
Expiry Date:	12 months		



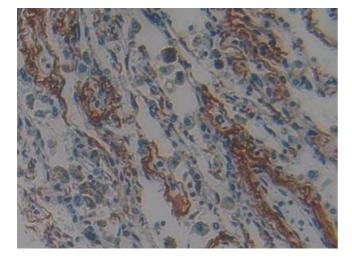
Western Blotting

Image 1.



Immunohistochemistry

Image 2. Used in DAB staining on fromalin fixed paraffinembedded brain tissue



Immunohistochemistry

Image 3. DAB staining on IHC-P; Samples: Human Lung cancer Tissue