antibodies

Datasheet for ABIN2483388 anti-LRP4 antibody (AA 26-350) (HRP)

4 Images



Overview

Quantity:	100 µg
Target:	LRP4
Binding Specificity:	AA 26-350
Reactivity:	Mouse
Host:	Mouse
Clonality:	Monoclonal
Conjugate:	This LRP4 antibody is conjugated to HRP
Application:	Western Blotting (WB), Immunocytochemistry (ICC), Immunofluorescence (IF)

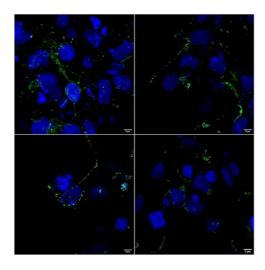
Product Details

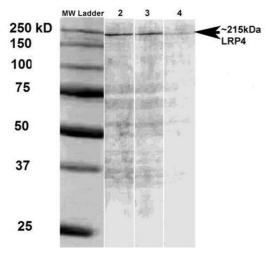
Immunogen:	Fusion protein amino acids 26- 350 (extracellular N-terminus) of mouse LTP4
Clone:	S207-27
Isotype:	lgG2a
Specificity:	Detects the extracellular domain of LRP4 ~215 kDa. Degradation product can be seen at ~150 kDa.
Cross-Reactivity:	Human, Mouse, Rat
Purification:	Protein G Purified
Target Details	
Target:	LRP4

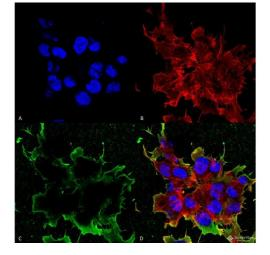
Order at www.antibodies-online.com | www.antikoerper-online.de | www.anticorps-enligne.fr | www.antibodies-online.cn International: +49 (0)241 95 163 153 | USA & Canada: +1 877 302 8632 | support@antibodies-online.com Page 1/3 | Product datasheet for ABIN2483388 | 09/11/2023 | Copyright antibodies-online. All rights reserved.

Target Details	
Alternative Name:	LRP4 (LRP4 Products)
Background:	Potential cell surface endocytic receptor, which binds and internalizes extracellular ligands for degradation by lysosomes. It is involved in the negative regulation of the canonical Wnt signaling pathway, being able to antagonize the LRP6-mediated activation of this pathway.
Gene ID:	83469
NCBI Accession:	NP_766256
UniProt:	Q8VI56
Pathways:	Skeletal Muscle Fiber Development
Application Details	
Application Notes:	 WB (1:1000) ICC/IF (1:100) optimal dilutions for assays should be determined by the user.
Comment:	1 μg/ml of ABIN2483388 was sufficient for detection of LRP4 in 20 μg of rat brain lysate by colorimetric immunoblot analysis using Goat anti-mouse IgG:HRP as the secondary antibody.
Restrictions:	For Research Use only
Handling	
Format:	Liquid
Concentration:	1 mg/mL
Buffer:	PBS pH 7.4, 50 % glycerol, 0.09 % sodium azide, Storage buffer may change when conjugated
Preservative:	Sodium azide
Precaution of Use:	This product contains Sodium azide: a POISONOUS AND HAZARDOUS SUBSTANCE which should be handled by trained staff only.
Storage:	4 °C
Storage Comment:	Conjugated antibodies should be stored at 4°C

Order at www.antibodies-online.com | www.antikoerper-online.de | www.anticorps-enligne.fr | www.antibodies-online.cn International: +49 (0)241 95 163 153 | USA & Canada: +1 877 302 8632 | support@antibodies-online.com Page 2/3 | Product datasheet for ABIN2483388 | 09/11/2023 | Copyright antibodies-online. All rights reserved.







Immunocytochemistry

Image 1. Immunocytochemistry/Immunofluorescence analysis using Mouse Anti-LRP4 Monoclonal Antibody, Clone S207-27 (ABIN2483388). Tissue: COS cells transfected with 2 µg human LRP4 plasmid. Species: Human. Fixation: 4 % PFA for 10 min. Primary Antibody: Mouse Anti-LRP4 Monoclonal Antibody (ABIN2483388) at 1:100 for 1 hour at RT. Secondary Antibody: Goat antimouse: Alexa 488. Counterstain: DAPI.

Western Blotting

Image 2. Western Blot analysis of Rat brain membrane Iysate showing detection of LRP4 protein using Mouse Anti-LRP4 Monoclonal Antibody, Clone S207-27 . Primary Antibody: Mouse Anti-LRP4 Monoclonal Antibody at 1:500, 1:1000, and 1:2000.

Immunofluorescence (fixed cells)

Image 3. Immunocytochemistry/Immunofluorescence analysis using Mouse Anti-LRP4 (Extracellular) Monoclonal Antibody, Clone S207-27 . Tissue: Neuroblastoma cell line (SK-N-BE). Species: Human. Fixation: 4% Formaldehyde for 15 min at RT. Primary Antibody: Mouse Anti-LRP4 (Extracellular) Monoclonal Antibody at 1:100 for 60 min at RT. Secondary Antibody: Goat Anti-Mouse ATTO 488 at 1:100 for 60 min at RT. Counterstain: Phalloidin Texas Red F-Actin stain; DAPI (blue) nuclear stain at 1:1000, 1:5000 for 60min RT, 5min RT. Localization: Membrane. Magnification: 60X. (A) DAPI (blue) nuclear stain (B) Phalloidin Texas Red F-Actin stain (C) LRP4 (Extracellular) Antibody (D) Composite.

Please check the product details page for more images. Overall 4 images are available for ABIN2483388.

Order at www.antibodies-online.com | www.antikoerper-online.de | www.anticorps-enligne.fr | www.antibodies-online.cn International: +49 (0)241 95 163 153 | USA & Canada: +1 877 302 8632 | support@antibodies-online.com Page 3/3 | Product datasheet for ABIN2483388 | 09/11/2023 | Copyright antibodies-online. All rights reserved.