antibodies - online.com







anti-C21orf58 antibody (N-Term)

Images



\sim	
()\/\	rview
\circ	

Quantity:	100 μL
Target:	C21orf58
Binding Specificity:	N-Term
Reactivity:	Human
Host:	Rabbit
Clonality:	Polyclonal
Conjugate:	This C21orf58 antibody is un-conjugated
Application:	Western Blotting (WB)
Product Details	
Immunogen:	The immunogen is a synthetic peptide directed towards the N terminal region of human C210RF58
Sequence:	MARSRLPATS LRKPWKLDRQ KLPSPDSGHS LLCGWSPGGK ARPAGNTGAW
Predicted Reactivity:	Human: 100%
Characteristics:	This is a rabbit polyclonal antibody against C21orf58. It was validated on Western Blot.
Purification:	Affinity purified
Target Details	
Target:	C21orf58
Alternative Name:	C21orf58 (C21orf58 Products)

Target Details

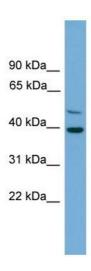
Background:	The function of this protein remains unknown.	
	Protein Interaction Partner: MTUS2, PNMA1, GRB2,	
	Protein Size: 277	
Molecular Weight:	30 kDa	
Gene ID:	54058	
NCBI Accession:	XM_006724018, XP_006724081	

Application Details

Application Notes:	Optimal working dilutions should be determined experimentally by the investigator.
Comment:	Antigen size: 322 AA
Restrictions:	For Research Use only

Handling

Format:	Liquid
Concentration:	Lot specific
Buffer:	Liquid. Purified antibody supplied in 1x PBS buffer with 0.09 % (w/v) sodium azide and 2 % sucrose.
Preservative:	Sodium azide
Precaution of Use:	This product contains Sodium azide: a POISONOUS AND HAZARDOUS SUBSTANCE which should be handled by trained staff only.
Handling Advice:	Avoid repeated freeze-thaw cycles.
Storage:	-20 °C
Storage Comment:	For short term use, store at 2-8°C up to 1 week. For long term storage, store at -20°C in small aliquots to prevent freeze-thaw cycles.

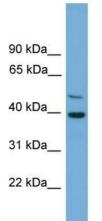


Western Blotting

Image 1. WB Suggested Anti-C21orf58 Antibody Titration:

0.2-1 ug/ml

Positive Control: Jurkat cell lysate



Rabbit Anti-C21orf58 Antibody Catalog Number: ARP45886 Lot Number: QC29174

Antibody Titration: 1.0µg/ml Gel Concentration: 12%


Lane: Jurkat Cell Lysate

Western Blotting

Image 2. WB Suggested Anti-C21orf58

Antibody Titration: 0.2-1 µg/mL

Positive Control: Jurkat cell lysate



Western Blotting

Image 3. Host: Rabbit Target Name: C210RF58 Sample Tissue: Human PANC1 Whole Cell lysates Antibody Dilution: 1ug/ml