.-online.com antibodies

Datasheet for ABIN2856870 anti-GBP3 antibody

4 Images



Overview

Quantity:	100 µL
Target:	GBP3
Reactivity:	Human
Host:	Rabbit
Clonality:	Polyclonal
Conjugate:	This GBP3 antibody is un-conjugated
Application:	Western Blotting (WB), Immunohistochemistry (Paraffin-embedded Sections) (IHC (p)), Immunocytochemistry (ICC), Immunofluorescence (IF)

Product Details

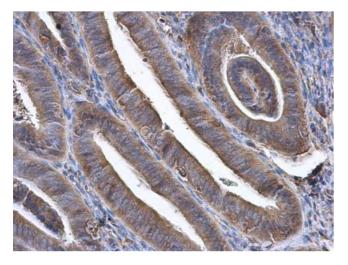
Immunogen:	Recombinant protein encompassing a sequence within the center region of human GBP3. The exact sequence is proprietary.
lsotype:	lgG
Cross-Reactivity:	Human
Characteristics:	Rabbit Polyclonal antibody to Guanylate binding protein 3 (guanylate binding protein 3) GBP3 antibody [N1C1]
Purification:	Purified by antigen-affinity chromatography.

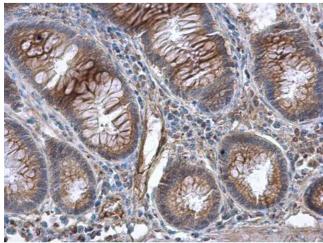
Target Details

Target:	GBP3
Alternative Name:	guanylate binding protein 3 (GBP3 Products)

Order at www.antibodies-online.com | www.antikoerper-online.de | www.anticorps-enligne.fr | www.antibodies-online.cn International: +49 (0)241 95 163 153 | USA & Canada: +1 877 302 8632 | support@antibodies-online.com Page 1/3 | Product datasheet for ABIN2856870 | 09/11/2023 | Copyright antibodies-online. All rights reserved.

Target Details	
Molecular Weight:	68 kDa
Gene ID:	2635
UniProt:	Q9H0R5
Application Details	
Application Notes:	WB: 1:500-1:3000. ICC/IF: 1:100-1:1000. IHC-P: 1:100-1:1000. Optimal dilutions/concentrations should be determined by the researcher. Not tested in other applications.
Comment:	Positive Control: HeLa
Restrictions:	For Research Use only
Handling	
Format:	Liquid
Concentration:	0.81 mg/mL
Buffer:	0.1M Tris-Glycine (pH 7), 10 % Glycerol, 0.01 % Thimerosal
Preservative:	Thimerosal (Merthiolate)
Precaution of Use:	This product contains Thimerosal (Merthiolate): a POISONOUS AND HAZARDOUS SUBSTANCE which should be handled by trained staff only.
Storage:	4 °C,-20 °C
Storage Comment:	Store as concentrated solution. Centrifuge briefly prior to opening vial. For short-term storage (1-2 weeks), store at 4°C. For long-term storage, aliquot and store at -20°C or below. Avoid multiple freeze-thaw cycles.





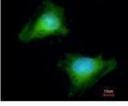
Immunohistochemistry

Image 1. IHC-P Image GBP3 antibody [N1C1] detects GBP3 protein at cytoplasm in human endometrium by immunohistochemical analysis. Sample: Paraffin-embedded human endometrium. GBP3 antibody [N1C1] , diluted at 1:500.

Immunohistochemistry

Image 2. IHC-P Image GBP3 antibody [N1C1] detects GBP3 protein at cytoplasm in human colon by immunohistochemical analysis. Sample: Paraffin-embedded human colon. GBP3 antibody [N1C1], diluted at 1:500.





Immunofluorescence

Image 3. ICC/IF Image Immunofluorescence analysis of methanol-fixed HeLa, using Guanylate binding protein 3, antibody at 1:200 dilution.

Please check the product details page for more images. Overall 4 images are available for ABIN2856870.

Order at www.antibodies-online.com | www.antikoerper-online.de | www.anticorps-enligne.fr | www.antibodies-online.cn International: +49 (0)241 95 163 153 | USA & Canada: +1 877 302 8632 | support@antibodies-online.com Page 3/3 | Product datasheet for ABIN2856870 | 09/11/2023 | Copyright antibodies-online. All rights reserved.