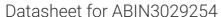
# antibodies -online.com







## anti-TRPV5 antibody (AA 634-663)

**Images** 



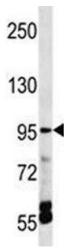
_		
()Ver	view	

0.01.1011	
Quantity:	0.4 mL
Target:	TRPV5
Binding Specificity:	AA 634-663
Reactivity:	Human
Host:	Rabbit
Clonality:	Polyclonal
Conjugate:	This TRPV5 antibody is un-conjugated
Application:	Western Blotting (WB), ELISA
Product Details	
Immunogen:	A portion of amino acids 634-663 from the human protein was used as the immunogen for this TRPV5 antibody.
Isotype:	Ig Fraction
Purification:	Antigen affinity purified
Target Details	
Target:	TRPV5
Alternative Name:	TRPV5 (TRPV5 Products)
Background:	This gene is a member of the transient receptor family and the TrpV subfamily. The calcium-

#### **Target Details**

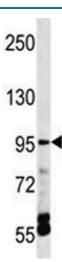
forms homotetramers or heterotetramers and is activated by a low internal calcium level.
Q9NQA5
Titration of the TRPV5 antibody may be required due to differences in protocols and secondary/substrate sensitivity.\. Western blot: 1:1000
For Research Use only
Liquid
In 1X PBS, pH 7.4, with 0.09 % sodium azide
Sodium azide
Sodium azide  This product contains Sodium azide: a POISONOUS AND HAZARDOUS SUBSTANCE which should be handled by trained staff only.
This product contains Sodium azide: a POISONOUS AND HAZARDOUS SUBSTANCE which

#### **Images**



### **Western Blotting**

**Image 1.** TRPV5 antibody western blot analysis in HepG2 lysate.



#### **Western Blotting**

**Image 2.** TRPV5 antibody western blot analysis in HepG2 lysate.