
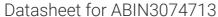
antibodies .- online.com







TRAPPC6B Protein (AA 1-158) (Strep Tag)



Image



Go to Product page

()	ve	K\ /		A .
	\cup	1 V/	Щ.	V۷

Overview	
Quantity:	1 mg
Target:	TRAPPC6B
Protein Characteristics:	AA 1-158
Origin:	Human
Source:	Tobacco (Nicotiana tabacum)
Protein Type:	Recombinant
Purification tag / Conjugate:	This TRAPPC6B protein is labelled with Strep Tag.
Application:	ELISA, SDS-PAGE (SDS), Western Blotting (WB)
Product Details	
Sequence:	MADEALFLLL HNEMVSGVYK SAEQGEVENG RCITKLENMG FRVGQGLIER FTKDTARFKD

Application:	ELISA, SDS-PAGE (SDS), Western Blotting (WB)
Product Details	
Sequence:	MADEALFLLL HNEMVSGVYK SAEQGEVENG RCITKLENMG FRVGQGLIER FTKDTARFKD
	ELDIMKFICK DFWTTVFKKQ IDNLRTNHQG IYVLQDNKFR LLTQMSAGKQ YLEHASKYLA
	FTCGLIRGGL SNLGIKSIVT AEVSSMPACK FQVMIQKL
	Sequence without tag. The proposed Strep-Tag is based on experience s with the expression
	system, a different complexity of the protein could make another tag necessary. In case you
	have a special request, please contact us.
Characteristics:	Key Benefits:
	 Made in Germany - from design to production - by highly experienced protein experts. Protein expressed with ALiCE® and purified by multi-step, protein-specific process to ensure correct folding and modification.

Order at www.antibodies-online.com | www.antikoerper-online.de | www.anticorps-enligne.fr | www.antibodies-online.cn | International: +49 (0)241 95 163 153 | USA & Canada: +1 877 302 8632 | support@antibodies-online.com | Page 1/4 | Product datasheet for ABIN3074713 | 04/16/2024 | Copyright antibodies-online. All rights reserved.

reported (not tested by us and not guaranteed).

· These proteins are normally active (enzymatically functional) as our customers have

• State-of-the-art algorithm used for plasmid design (Gene synthesis).

This protein is a **made-to-order protein** and will be made for the first time for your order. Our experts in the lab will ensure that you receive a correctly folded protein.

The big advantage of ordering our **made-to-order proteins** in comparison to ordering custom made proteins from other companies is that there is no financial obligation in case the protein cannot be expressed or purified.

Expression System:

- ALiCE®, our Almost Living Cell-Free Expression System is based on a lysate obtained from Nicotiana tabacum c.v.. This contains all the protein expression machinery needed to produce even the most difficult-to-express proteins, including those that require posttranslational modifications.
- During lysate production, the cell wall and other cellular components that are not required for
 protein production are removed, leaving only the protein production machinery and the
 mitochondria to drive the reaction. During our lysate completion steps, the additional
 components needed for protein production (amino acids, cofactors, etc.) are added to
 produce something that functions like a cell, but without the constraints of a living system all that's needed is the DNA that codes for the desired protein!

Concentration:

- The concentration of our recombinant proteins is measured using the absorbance at 280nm.
- The protein's absorbance will be measured in several dilutions and is measured against its specific reference buffer.
- We use the Expasy's ProtParam tool to determine the absorption coefficient of each protein.

Purification:	Two step purification of proteins expressed in Almost Living Cell-Free Expression System		
	(ALiCE®):		
	1. In a first purification step, the protein is purified from the cleared cell lysate using StrepTag capture material. Eluate fractions are analyzed by SDS-PAGE.		
	Protein containing fractions of the best purification are subjected to second purification step through size exclusion chromatography. Eluate fractions are analyzed by SDS-PAGE and Western blot.		
Purity:	>80 % as determined by SDS PAGE, Size Exclusion Chromatography and Western Blot.		
Endotoxin Level:	Low Endotoxin less than 1 EU/mg (< 0.1 ng/mg)		
Grade:	Crystallography grade		

Target Details

Target:	TRAPPC6B	
Alternative Name:	TRAPPC6B (TRAPPC6B Products)	
Background:	Trafficking protein particle complex subunit 6B (TRAPP complex subunit 6B),FUNCTION: Component of a transport protein particle (TRAPP) complex that may function in specific stages of inter-organelle traffic (PubMed:16025134, PubMed:16828797). Specifically involved in the early development of neural circuitry, likely by controlling the frequency and amplitude of intracellular calcium transients implicated in the regulation of neuron differentiation and survival (Probable). {ECO:0000269 PubMed:16025134, ECO:0000269 PubMed:16828797, ECO:0000305 PubMed:28626029}.	
Molecular Weight:	18.0 kDa	
UniProt:	Q86SZ2	
Application Details		
Application Notes:	In addition to the applications listed above we expect the protein to work for functional studies as well. As the protein has not been tested for functional studies yet we cannot offer a guarantee though.	
Comment:	ALiCE®, our Almost Living Cell-Free Expression System is based on a lysate obtained from Nicotiana tabacum c.v This contains all the protein expression machinery needed to produce even the most difficult-to-express proteins, including those that require post-translational modifications.	
	During lysate production, the cell wall and other cellular components that are not required for protein production are removed, leaving only the protein production machinery and the mitochondria to drive the reaction. During our lysate completion steps, the additional components needed for protein production (amino acids, cofactors, etc.) are added to produce something that functions like a cell, but without the constraints of a living system - all that's needed is the DNA that codes for the desired protein!	
Restrictions:	For Research Use only	
Handling		
Format:	Liquid	
Buffer:	The buffer composition is at the discretion of the manufacturer. If you have a special request, please contact us.	

Handling

Handling Advice:	Avoid repeated freeze-thaw cycles.
Storage:	-80 °C
Storage Comment:	Store at -80°C.
Expiry Date:	Unlimited (if stored properly)

Images




Image 1. "Crystallography Grade" protein due to multi-step, protein-specific purification process