antibodies .- online.com





Cadherin 9 Protein (CDH9) (AA 54-615) (MBP tag)

3 Im

Images



Go to Product page

Overview

Quantity:	1 mg
Target:	Cadherin 9 (CDH9)
Protein Characteristics:	AA 54-615
Origin:	Human
Source:	Insect Cells
Protein Type:	Recombinant
Purification tag / Conjugate:	This Cadherin 9 protein is labelled with MBP tag.
Application:	SDS-PAGE (SDS), Western Blotting (WB), Crystallization (Crys), ELISA

Product Details

Sequence:

MKTEEGKLVIWINGDKGYNGLAEVGKKFEKDTGIKVTVEHPDKLEEKFP
QVAATGDGPDIIFWAHDRFGGYAQSGLLAEITPDKAFQDKLYPFTWDA
VRYNGKLIAYPIAVEALSLIYNKDLLPNPPKTWEEIPALDKELKAKGKSA
LMFNLQEPYFTWPLIAADGGYAFKYENGKYDIKDVGVDNAGAKAGLTF
LVDLIKNKHMNADTDYSIAEAAFNKGETAMTINGPWAWSNIDTSKVNY
GVTVLPTFKGQPSKPFVGVLSAGINAASPNKELAKEFLENYLLTDEGLE
AVNKDKPLGAVALKSYEEELAKDPRIAATMENAQKGEIMPNIPQMSAF
WYAVRTAVINAASGRQTVDEALKDAQTGGGSGGSENLYFQSAAA
GWMWNQFFLLEEYTGTDTQYVGKLHTDQDKGDGNLKYILTGDGAGSLFVI DENTGDIHAA
KKLDREEKSL YILRAKAIDR KTGRQVEPES EFIIKIHDIN DNEPKFTKD LYTASVPEMS
GVGTSVIQVT ATDADDANYG NSAKVVYSIL QGQPYFSVDP ESGIIKTALP DMSRENREQY
QVVIQAKDMG GQMGGLSGTT TVNITLTDVN NNPPRFPQST YQFNSPESVP LGTHLGRIK

ANDPDVGENA EMEYSIAEGD GADMFDVITD KDTQEGIITV KQNLDFENQM LYTLRVDAS NTHPDPRFLH LGPFKDTAVV KISVEDIDEP PVFTKVSYLI EVDEDVKEGS IIGQVTAYDP DARNNLIKYS VDRHTDMDRI FGIHSENGSI FTLKALDRES SPWHNITVTA TEINNPKQSS HIPVFIRILD INDHAPEFAM YYETFVCENA KPGQLIQTVS VMDKDDPPRG HKFFFEPVPE FTLNPNFTIV DNKDNTAGIM TRKDGYSRNK MSTYLLPILI FDNDYPIQSS TGTLTIRVCA CDNQGNMQSC TAEALILSAG LSTGA

Sequence with tag.

Characteristics:

- Made in Germany from design to production by highly experienced protein experts.
- Human CDH9 Protein (raised in Insect Cells) purified by multi-step, protein-specific process to ensure crystallization grade.
- State-of-the-art algorithm used for plasmid design (Gene synthesis).

This protein is a made to order protein and will be made for the first time for your order. Our experts in the lab will ensure that you receive a correctly folded protein.

The big advantage of ordering our made-to-order proteins in comparison to ordering custom made proteins from other companies is that there is no financial obligation in case the protein cannot be expressed or purified.

In the unlikely event that the protein cannot be expressed or purified we do not charge anything (other companies might charge you for any performed steps in the expression process for custom-made proteins, e.g. fees might apply for the expression plasmid, the first expression experiments or purification optimization).

When you order this made-to-order protein you will only pay upon receival of the correctly folded protein. With no financial risk on your end you can rest assured that our experienced protein experts will do everything to make sure that you receive the protein you ordered. The concentration of our recombinant proteins is measured using the absorbance at 280nm. The protein's absorbance will be measured in several dilutions and is measured against its

The protein's absorbance will be measured in several dilutions and is measured against its specific reference buffer.

The concentration of the protein is calculated using its specific absorption coefficient. We use the Expasy's protparam tool to determine the absorption coefficient of each protein.

Purification:

The protein is purified from the cleared cell lysate using MBP capture materials. Eluate fractions are analyzed by SDS-PAGE. Protein containing fractions are subjected to a second purification step through size exclusion chromatography. Eluate fractions are analyzed by SDS-PAGE and Western blot.

Purity:

>95 % as determined by SDS PAGE, Size Exclusion Chromatography and Western Blot.

Sterility:

0.22 µm filtered

Product Details Endotoxin Level: Protein is endotoxin-free. Grade: Crystallography grade **Target Details** Cadherin 9 (CDH9) Target: Alternative Name: CDH9 (CDH9 Products) Background: Cadherins are calcium-dependent cell adhesion proteins. They preferentially interact with themselves in a homophilic manner in connecting cells, cadherins may thus contribute to the sorting of heterogeneous cell types. Molecular Weight: 63.5 kDa Including tag. UniProt: Q9ULB4 Pathways: Cell-Cell Junction Organization **Application Details** In addition to the applications listed above we expect the protein to work for functional studies Application Notes: as well. As the protein has not been tested for functional studies yet we cannot offer a gurantee though. Comment: N-terminal MBP-Tag Restrictions: For Research Use only Handling Format: Liquid

20 mM Hepes, pH 7.4, 5 mM NaCl

Avoid repeated freeze-thaw cycles.

Unlimited (if stored properly)

-80 °C

Store at -80°C.

Buffer:

Storage:

Expiry Date:

Handling Advice:

Storage Comment:


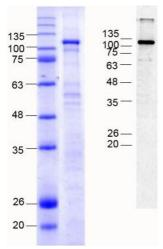


Image 1. "Crystallography Grade" protein due to multi-step, protein-specific purification process



Western Blotting

Image 2. Cadherin 9 (CDH9) (AA 54-615), Fraction 7-9

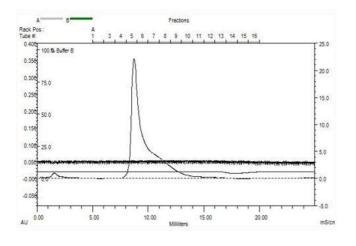


Image 3. Cadherin 9 (CDH9) (AA 54-615), Gel filtration Superose 6, Fraction 7-9