
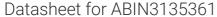
antibodies .- online.com







BCAR1 Protein (AA 1-874) (His tag)





Go to Product page

Overview

Quantity:	1 mg
Target:	BCAR1
Protein Characteristics:	AA 1-874
Origin:	Mouse
Source:	Insect Cells
Protein Type:	Recombinant
Purification tag / Conjugate:	This BCAR1 protein is labelled with His tag.
Application:	Western Blotting (WB), SDS-PAGE (SDS), ELISA, Crystallization (Crys)

Product Details

Sequence:

MTVPNVLAKA LYDNVAESPD ELSFRKGDIM TVLERDTQGL DGWWLCSLHG RQGIVPGNRL KILVGMYDKK PVGPGPGPPA TPPQPQPSLP QGVHAPVPPA SQYSPMLPTA YQPQSDNVYL VPTPSKTQQG LYQAPGPNPQ FQSPPAKQTS TFSKQTPHHS FPSPATDLYQ VPPGPGSPAQ DIYQVPPSAG IGHDIYQVPP SLDTRGWEGT KPPAKVVVPT RVGQGYVYEA AQTEQDEYDT PRHLLAPGPQ DIYDVPPVRG LLPNQYGQEV YDTPPMAVKG PNGRDPLLDV YDVPPSVEKG LLSSSHHSVY DVPPSVSKDV PDGPLLREET YDVPPAFAKP KPFDPTRHPL ILAAPPPDSP AAEDVYDVPP PAPDLYDVPP GLRRPGPGTL YDVPRERVLP PEVADGSVVD DGVYAVPPPA EREAPTDGKR LSASSTGSTR SSQSASSLEV VVPGREPLEL EVAVESLARL QQGVSTTVAH LLDLVGSASG PGGWRGTSEP QEPPAQDLKA AVAAVHGAVH ELLEFARGAV SNATHTSDRT LHAKLSRQLQ KMEDVYQTLV VHGQVLDSGR GSPGFTPEDL DRLVACSRAV PEDAKQLASF LHGNASLLFR RTKAPGPGPE GSSSLHPNPT DKASSIQSRP LPSPPKFTSQ DSPDGQYENS EGGWMEDYDY VHLQGKEEFE KTQKELLERG NIMRQGKGQL ELQQLKQFER LEQEVSRPID

HDLANWTPAQ PLVPGRTGGL GPSDRQLLLF YLEQCEANLT TLTDAVDAFF TAVATNQPPK
IFVAHSKFVI LSAHKLVFIG DTLSRQAKAA DVRSQVTHYS NLLCDLLRGI VATTKAAALQ
YPSPSAAQDM VDRVKELGHS TQQFRRVLGQ LAAA

Sequence without tag. Tag location is at the discretion of the manufacturer. If you have a special request, please contact us.

Characteristics:

- Made in Germany from design to production by highly experienced protein experts.
- Mouse Bcar1 Protein (raised in Insect Cells) purified by multi-step, protein-specific process to ensure crystallization grade.
- State-of-the-art algorithm used for plasmid design (Gene synthesis).

This protein is a made to order protein and will be made for the first time for your order. Our experts in the lab will ensure that you receive a correctly folded protein.

The big advantage of ordering our made-to-order proteins in comparison to ordering custom made proteins from other companies is that there is no financial obligation in case the protein cannot be expressed or purified.

In the unlikely event that the protein cannot be expressed or purified we do not charge anything (other companies might charge you for any performed steps in the expression process for custom-made proteins, e.g. fees might apply for the expression plasmid, the first expression experiments or purification optimization).

When you order this made-to-order protein you will only pay upon receival of the correctly folded protein. With no financial risk on your end you can rest assured that our experienced protein experts will do everything to make sure that you receive the protein you ordered.

The concentration of our recombinant proteins is measured using the absorbance at 280nm.

The protein's absorbance will be measured in several dilutions and is measured against its specific reference buffer.

The concentration of the protein is calculated using its specific absorption coefficient. We use the Expasy's protparam tool to determine the absorption coefficient of each protein.

Purification:

Two step purification of proteins expressed in baculovirus infected SF9 insect cells:

- 1. In a first purification step, the protein is purified from the cleared cell lysate using three different His-tag capture materials: high yield, EDTA resistant, or DTT resistant. Eluate fractions are analyzed by SDS-PAGE.
- Protein containing fractions of the best purification are subjected to second purification step through size exclusion chromatography. Eluate fractions are analyzed by SDS-PAGE and Western blot.

Purity:

>95 % as determined by SDS PAGE, Size Exclusion Chromatography and Western Blot.

Sterility:

0.22 µm filtered

Product Details	
Endotoxin Level:	Protein is endotoxin free.
Grade:	Crystallography grade
Target Details	
Target:	BCAR1
Alternative Name:	Bcar1 (BCAR1 Products)
Background:	Docking protein which plays a central coordinating role for tyrosine kinase-based signaling related to cell adhesion. Implicated in induction of cell migration (By similarity). Has been shown to be essential in cardiovascular development during embryogenesis. {ECO:0000250}.
Molecular Weight:	95.2 kDa Including tag.
UniProt:	Q61140
Pathways:	EGFR Signaling Pathway, Neurotrophin Signaling Pathway, CXCR4-mediated Signaling Events, Platelet-derived growth Factor Receptor Signaling
Application Details	
Application Notes:	In addition to the applications listed above we expect the protein to work for functional studies as well. As the protein has not been tested for functional studies yet we cannot offer a gurantee though.
Comment:	Protein has not been tested for activity yet. In cases in which it is highly likely that the recombinant protein with the default tag will be insoluble our protein lab may suggest a higher molecular weight tag (e.g. GST-tag) instead to increase solubility. We will discuss all possible options with you in detail to assure that you receive your protein of interest.
Restrictions:	For Research Use only
Handling	
Format:	Liquid
Buffer:	100 mM NaCL, 20 mM Hepes, 10% glycerol. pH value is at the discretion of the manufacturer.
Handling Advice:	Avoid repeated freeze-thaw cycles.
Storage:	-80 °C

Store at -80°C.

Storage Comment:

Expiry Date:

Unlimited (if stored properly)

Images




Image 1. "Crystallography Grade" protein due to multi-step, protein-specific purification process