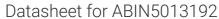
antibodies -online.com





anti-ABCC11 antibody (AA 1127-1366)

2 Images



Go to Product page

Overview

Background:


Quantity:	100 μL
Target:	ABCC11
Binding Specificity:	AA 1127-1366
Reactivity:	Mouse
Host:	Rabbit
Clonality:	Polyclonal
Conjugate:	This ABCC11 antibody is un-conjugated
Application:	Western Blotting (WB), Immunohistochemistry (IHC), Immunocytochemistry (ICC)
Product Details	
Immunogen:	ABCC11 (Ile1127-Leu1366)
Isotype:	IgG
Specificity:	The antibody is a rabbit polyclonal antibody raised against ABCC11. It has been selected for its ability to recognize ABCC11 in immunohistochemical staining and western blotting.
Purification:	Antigen-specific affinity chromatography
Target Details	
Target:	ABCC11
Alternative Name:	ATP Binding Cassette Transporter C11 (ABCC11) (ABCC11 Products)

Alternative Names: ABC-C11, MRP8, EWWD, Multidrug resistance-associated protein 8

Application Details

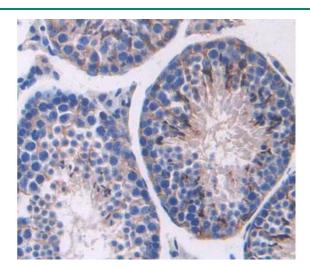
Application Notes:	 Western blotting: 1:50-400 Immunocytochemistry in formalin fixed cells: 1:50-500 Immunohistochemistry in formalin fixed frozen section: 1:50-500 Immunohistochemistry in paraffin section: 1:10-100 Enzyme-linked Immunosorbent Assay: 1:100-1:5000 Optimal working dilutions must be determined by end user.
Comment:	The thermal stability is described by the loss rate. The loss rate was determined by accelerated thermal degradation test, that is, incubate the protein at 37°C for 48h, and no obvious degradation and precipitation were observed. The loss rate is less than 5% within the expiration date under appropriate storage condition.
Restrictions:	For Research Use only
Handling	
Format:	Liquid
Concentration:	Lot specific
Buffer:	PBS, pH 7.4, containing 0.02 % Sodium azide, 50 % glycerol.





Western Blotting

Image 1. Figure. Western Blot; Sample: Recombinant protein.



Immunohistochemistry

Image 2. Used in DAB staining on fromalin fixed paraffinembedded testis tissue