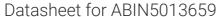
antibodies -online.com







anti-GBP4 antibody (AA 1-304)

Images



_		
()Ver	view	

Background:

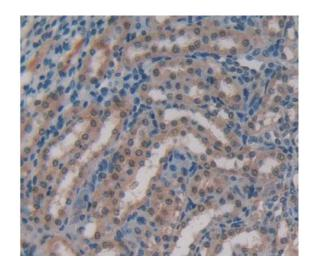
Quantity:	100 μL
Target:	GBP4
Binding Specificity:	AA 1-304
Reactivity:	Rat
Host:	Rabbit
Clonality:	Polyclonal
Conjugate:	This GBP4 antibody is un-conjugated
Application:	Western Blotting (WB), Immunohistochemistry (IHC), Immunocytochemistry (ICC)
Product Details	
Immunogen:	GBP4 (Met1-Cys304)
Isotype:	IgG
Specificity:	The antibody is a rabbit polyclonal antibody raised against GBP4. It has been selected for its ability to recognize GBP4 in immunohistochemical staining and western blotting.
Purification:	Antigen-specific affinity chromatography
Target Details	
Target:	GBP4
Abstract:	GBP4 Products

Alternative Names: GTP-binding protein 4, Guanine nucleotide-binding protein 4

Application Details


Application Notes:	 Western blotting: 1:50-400 Immunocytochemistry in formalin fixed cells: 1:50-500 Immunohistochemistry in formalin fixed frozen section: 1:50-500 Immunohistochemistry in paraffin section: 1:10-100 Enzyme-linked Immunosorbent Assay: 1:100-1:5000 Optimal working dilutions must be determined by end user.
Comment:	The thermal stability is described by the loss rate. The loss rate was determined by accelerated thermal degradation test, that is, incubate the protein at 37°C for 48h, and no obvious degradation and precipitation were observed. The loss rate is less than 5% within the expiration date under appropriate storage condition.
Restrictions:	For Research Use only
Handling	
Format:	Liquid
Concentration:	Lot specific
Buffer:	PBS, pH 7.4, containing 0.02 % Sodium azide, 50 % glycerol.





Immunohistochemistry

Image 1. Used in DAB staining on fromalin fixed paraffinembedded kidney tissue



Western Blotting

Image 2. Figure. Western Blot; Sample: Recombinant protein.