antibodies -online.com







anti-IL20RA antibody (AA 273-543)





\sim	
()\/\	rview
\circ	

Quantity:	100 μL
Target:	IL20RA
Binding Specificity:	AA 273-543
Reactivity:	Rat
Host:	Rabbit
Clonality:	Polyclonal
Conjugate:	This IL20RA antibody is un-conjugated
Application:	Western Blotting (WB), Immunohistochemistry (IHC), Immunocytochemistry (ICC)

Product Details

Immunogen:	IL20Ra (Tyr273-Ser543)
Isotype:	IgG
Specificity:	The antibody is a rabbit polyclonal antibody raised against IL20Ra. It has been selected for its ability to recognize IL20Ra in immunohistochemical staining and western blotting.
Purification:	Antigen-specific affinity chromatography

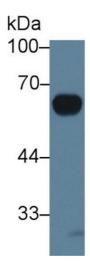
Target Details

Target:	IL20RA
Abstract:	IL20RA Products
Background:	Alternative Names: IL20R1, ZCYTOR7, ZcytoR7, Cytokine receptor class-II member 8

Application Details


Application Notes:	 Western blotting: 1:50-400 Immunocytochemistry in formalin fixed cells: 1:50-500 Immunohistochemistry in formalin fixed frozen section: 1:50-500 Immunohistochemistry in paraffin section: 1:10-100 Enzyme-linked Immunosorbent Assay: 1:100-1:5000 Optimal working dilutions must be determined by end user.
Comment:	The thermal stability is described by the loss rate. The loss rate was determined by accelerated thermal degradation test, that is, incubate the protein at 37°C for 48h, and no obvious degradation and precipitation were observed. The loss rate is less than 5% within the expiration date under appropriate storage condition.
Restrictions:	For Research Use only
Handling	
Format:	Liquid
Concentration:	Lot specific
Buffer:	PBS, pH 7.4, containing 0.02 % Sodium azide, 50 % glycerol.
Imagaa	





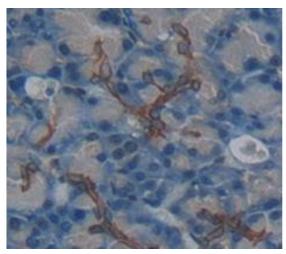
Western Blotting

Image 1. Western Blot; Sample: Rat Serum; Primary Ab: 3μg/ml Rabbit Anti-Rat IL20Ra Antibody Second Ab: 0.2μg/mL HRP-Linked Caprine Anti-Rabbit IgG Polyclonal Antibody (Catalog: SAA544Rb19)



Western Blotting

Image 2. Figure. Western Blot; Sample: Recombinant protein.



Immunohistochemistry

Image 3. Used in DAB staining on fromalin fixed paraffinembedded Kidney tissue