antibodies.com

# Datasheet for ABIN520927 anti-TIMP2 antibody (AA 27-220)

4 Images



#### Overview

Quantity:	100 µg
Target:	TIMP2
Binding Specificity:	AA 27-220
Reactivity:	Human
Host:	Mouse
Clonality:	Monoclonal
Conjugate:	This TIMP2 antibody is un-conjugated
Application:	Western Blotting (WB), ELISA, Immunofluorescence (IF), Immunohistochemistry (Paraffin- embedded Sections) (IHC (p))
Product Details	
Purpose:	Mouse monoclonal antibody raised against a full length recombinant TIMP2.
	This product is belong to Cell Culture Grade Antibody (CX Grade).

Purpose:	Mouse monoclonal antibody raised against a full length recombinant TIMP2.
	This product is belong to Cell Culture Grade Antibody (CX Grade).
Immunogen:	TIMP2 (AAH52605, 27 a.a. $\sim$ 220 a.a) full-length recombinant protein with GST tag. MW of the
	GST tag alone is 26 KDa.
Sequence:	CSCSPVHPQQ AFCNADVVIR AKAVSEKEVD SGNDIYGNPI KRIQYEIKQI KMFKGPEKDI
	EFIYTAPSSA VCGVSLDVGG KKEYLIAGKA EGDGKMHITL CDFIVPWDTL STTQKKSLNH
	RYQMGCECKI TRCPMIPCYI SSPDECLWMD WVTEKNINGH QAKFFACIKR SDGSCAWYRG
	AAPPKQEFLD IEDP
Clone:	1C3
lsotype:	IgG2a

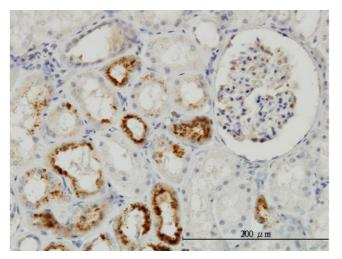
Order at www.antibodies-online.com | www.antikoerper-online.de | www.anticorps-enligne.fr | www.antibodies-online.cn International: +49 (0)241 95 163 153 | USA & Canada: +1 877 302 8632 | support@antibodies-online.com Page 1/3 | Product datasheet for ABIN520927 | 02/08/2024 | Copyright antibodies-online. All rights reserved.

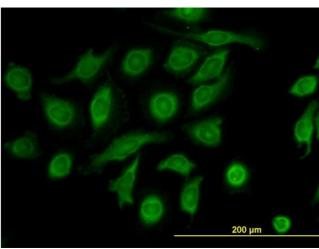
## Product Details

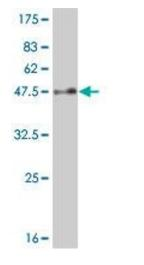
Cross-Reactivity:	Human
Characteristics:	Antibody Reactive Against Recombinant Protein.

# Target Details

Target:	TIMP2
Alternative Name:	TIMP2 (TIMP2 Products)
Background:	Full Gene Name: TIMP metallopeptidase inhibitor 2
	Synonyms: CSC-21K
Gene ID:	7077
Pathways:	cAMP Metabolic Process
Application Details	
Application Notes:	Optimal working dilution should be determined by the investigator.
Application Notes: Restrictions:	Optimal working dilution should be determined by the investigator. For Research Use only
Restrictions:	
Restrictions: Handling	For Research Use only
Restrictions: Handling Buffer:	For Research Use only In 1x PBS, pH 7.4







### Immunostaining

**Image 1.** Immunoperoxidase of monoclonal antibody to TIMP2 on formalin-fixed paraffin-embedded human kidney. [antibody concentration 3 ug/ml]

### Immunofluorescence

**Image 2.** Immunofluorescence of monoclonal antibody to TIMP2 on HeLa cell. [antibody concentration 10 ug/ml]

### Western Blotting

Image 3. Western Blot detection against Immunogen (47.08 KDa).

Please check the product details page for more images. Overall 4 images are available for ABIN520927.

Order at www.antibodies-online.com | www.antikoerper-online.de | www.anticorps-enligne.fr | www.antibodies-online.cn International: +49 (0)241 95 163 153 | USA & Canada: +1 877 302 8632 | support@antibodies-online.com Page 3/3 | Product datasheet for ABIN520927 | 02/08/2024 | Copyright antibodies-online. All rights reserved.