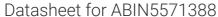
antibodies - online.com







Nerve Growth Factor Protein (NGF)

Images



Overview

Quantity:	20 μg
Target:	Nerve Growth Factor (NGF)
Origin:	Mouse
Source:	Escherichia coli (E. coli)
Protein Type:	Recombinant
Biological Activity:	Active
Application:	SDS-PAGE (SDS), Functional Studies (Func)

Product Details

Purpose:	Ngf (Mouse) Recombinant Protein
Sequence:	MSSTHPVFHM GEFSVCDSVS VWVGDKTTAT DIKGKEVTVL AEVNINNSVF RQYFFETKCR ASNPVESGCR GIDSKHWNSY CTTTHTFVKA LTTDEKQAAW RFIRIDTACV CVLSRKATRR G
Characteristics:	Mouse Ngf (Q6LDU8) recombinant protein expressed in <i>Escherichia coli</i> . This product with activity data is belong to bioactive protein.
Purification:	Escherichia coli expression system

Target Details

Target:	Nerve Growth Factor (NGF)
Alternative Name:	Ngf (NGF Products)
Background:	Full Gene Name: nerve growth factor
	Synonyms: Ngfb

Target Details

Gene ID:	18049
Pathways:	Regulation of Cell Size


Application Details

Application Notes:	Optimal working dilution should be determined by the investigator.
Comment:	Escherichia coli expression system
	Product Quality tested by: 1 ug/lane in 4-20% Tris-Glycine gel Stained with Coomassie Blue
Restrictions:	For Research Use only

Handling

Format:	Lyophilized
Buffer:	No additive
Preservative:	Without preservative
Handling Advice:	Aliquot to avoid repeated freezing and thawing.
Storage:	-20 °C

Images



Western Blotting

Image 1. Lane 1: non-reducing conditions Lane 2: reducing conditions

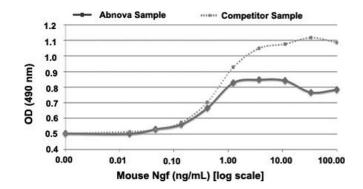


Image 2. Serial dilutions of mouse Ngf, starting at 100 ng/mL, were added to TF-1 cells growing in GM-SCF free media. Cell proliferation was measure after 63 hours and the linear portion of the curve was us used to calculate the ED50.