antibodies

Datasheet for ABIN566698 anti-TP53RK antibody (AA 154-253)

4 Images



Overview

Quantity:	100 µg
Target:	TP53RK
Binding Specificity:	AA 154-253
Reactivity:	Human
Host:	Mouse
Clonality:	Monoclonal
Conjugate:	This TP53RK antibody is un-conjugated
Application:	ELISA, Immunohistochemistry (Paraffin-embedded Sections) (IHC (p)), Immunofluorescence (IF)

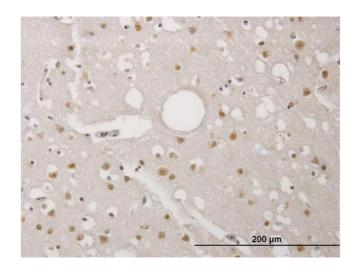
Product Details

Purpose:	Mouse monoclonal antibody raised against a partial recombinant TP53RK.
Immunogen:	TP53RK (AAH09727, 154 a.a. ~ 253 a.a) partial recombinant protein with GST tag. MW of the GST tag alone is 26 KDa.
Sequence:	HDEDLIHGDL TTSNMLLKPP LEQLNIVLID FGLSFISALP EDKGVDLYVL EKAFLSTHPN TETVFEAFLK SYSTSSKKAR PVLKKLDEVR LRGRKRSMVG
Clone:	2E8
lsotype:	lgG1
Cross-Reactivity:	Human
Characteristics:	Antibody Reactive Against Recombinant Protein.

Order at www.antibodies-online.com | www.antikoerper-online.de | www.anticorps-enligne.fr | www.antibodies-online.cn International: +49 (0)241 95 163 153 | USA & Canada: +1 877 302 8632 | support@antibodies-online.com Page 1/3 | Product datasheet for ABIN566698 | 02/08/2024 | Copyright antibodies-online. All rights reserved.

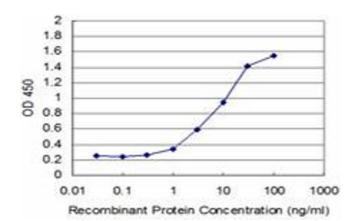
Target Details	
Target:	TP53RK
Alternative Name:	TP53RK (TP53RK Products)
Background:	Full Gene Name: TP53 regulating kinase
	Synonyms: BUD32,C20orf64,Nori-2,Nori-2p,PRPK,dJ101A2
Gene ID:	112858
Application Details	
Application Notes:	Optimal working dilution should be determined by the investigator.
Restrictions:	For Research Use only
Handling	
Buffer:	In 1x PBS, pH 7.4
Handling Advice:	Aliquot to avoid repeated freezing and thawing.
Storage:	-20 °C
Storage Comment:	Store at -20°C or lower. Aliquot to avoid repeated freezing and thawing.

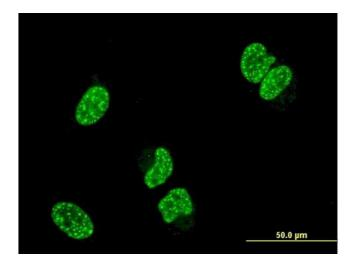
Images



Immunostaining

Image 1. Immunoperoxidase of monoclonal antibody to TP53RK on formalin-fixed paraffin-embedded human cerebral cortex. [antibody concentration 3 ug/ml]





ELISA

Image 2. Detection limit for recombinant GST tagged TP53RK is approximately 1ng/ml as a capture antibody.

Immunofluorescence

Image 3. Immunofluorescence of monoclonal antibody to TP53RK on HeLa cell. [antibody concentration 10 ug/ml]

Please check the product details page for more images. Overall 4 images are available for ABIN566698.

Order at www.antibodies-online.com | www.antikoerper-online.de | www.anticorps-enligne.fr | www.antibodies-online.cn International: +49 (0)241 95 163 153 | USA & Canada: +1 877 302 8632 | support@antibodies-online.com Page 3/3 | Product datasheet for ABIN566698 | 02/08/2024 | Copyright antibodies-online. All rights reserved.