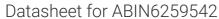
# antibodies -online.com





## anti-OR51M1 antibody (C-Term)

2 Images



Go to Product page

| Overview              |                                                                                                                                        |
|-----------------------|----------------------------------------------------------------------------------------------------------------------------------------|
| Quantity:             | 100 μL                                                                                                                                 |
| Target:               | OR51M1                                                                                                                                 |
| Binding Specificity:  | C-Term                                                                                                                                 |
| Reactivity:           | Human                                                                                                                                  |
| Host:                 | Rabbit                                                                                                                                 |
| Clonality:            | Polyclonal                                                                                                                             |
| Conjugate:            | This OR51M1 antibody is un-conjugated                                                                                                  |
| Application:          | Western Blotting (WB), ELISA, Immunohistochemistry (IHC)                                                                               |
| Product Details       |                                                                                                                                        |
| lmmunogen:            | A synthesized peptide derived from human OR51M1, corresponding to a region within C-terminal amino acids.                              |
| Isotype:              | IgG                                                                                                                                    |
| Specificity:          | OR51M1 Antibody detects endogenous levels of total OR51M1.                                                                             |
| Predicted Reactivity: | Bovine,Horse,Rabbit,Dog                                                                                                                |
| Purification:         | The antiserum was purified by peptide affinity chromatography using SulfoLink <sup>TM</sup> Coupling Resin (Thermo Fisher Scientific). |
| Target Details        |                                                                                                                                        |
| Target:               | OR51M1                                                                                                                                 |

### **Target Details**

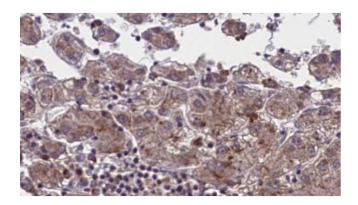
| Alternative Name: | OR51M1 (OR51M1 Products)                     |
|-------------------|----------------------------------------------|
| Background:       | Description: Odorant receptor.  Gene: OR51M1 |
| Molecular Weight: | 35 kDa                                       |
| Gene ID:          | 390059                                       |
| UniProt:          | Q9H341                                       |

#### **Application Details**

| Application Notes: | WB 1:500-1:2000, IHC 1:50-1:200, ELISA(peptide) 1:20000-1:40000 |
|--------------------|-----------------------------------------------------------------|
| Restrictions:      | For Research Use only                                           |


## Handling

| Format:            | Liquid                                                                                                                 |
|--------------------|------------------------------------------------------------------------------------------------------------------------|
| Concentration:     | 1 mg/mL                                                                                                                |
| Buffer:            | Rabbit IgG in phosphate buffered saline, pH 7.4, 150 mM NaCl, 0.02 % sodium azide and 50 % glycerol.                   |
| Preservative:      | Sodium azide                                                                                                           |
| Precaution of Use: | This product contains Sodium azide: a POISONOUS AND HAZARDOUS SUBSTANCE which should be handled by trained staff only. |
| Storage:           | -20 °C                                                                                                                 |
| Expiry Date:       | 12 months                                                                                                              |



#### **Immunohistochemistry**

**Image 1.** ABIN6273959 at 1/100 staining Human liver cancer tissue by IHC-P. The sample was formaldehyde fixed and a heat mediated antigen retrieval step in citrate buffer was performed. The sample was then blocked and incubated with the antibody for 1.5 hours at 22°C. An HRP conjugated goat anti-rabbit antibody was used as the secondary.



#### Western Blotting

**Image 2.** Western blot analysis of OR51M1 expression in SiHa cell line lysates ;,The lane on the left is treated with the antigen-specific peptide.