# .-online.com antibodies

# Datasheet for ABIN6261581 anti-EPS8-Like 3 antibody

3 Images

Co to Product page

### Overview

Quantity:	100 µL
Target:	EPS8-Like 3 (EPS8L3)
Reactivity:	Human, Mouse
Host:	Rabbit
Clonality:	Polyclonal
Conjugate:	This EPS8-Like 3 antibody is un-conjugated
Application:	ELISA, Western Blotting (WB), Immunohistochemistry (IHC)
Product Details	
Immunogen:	A synthesized peptide derived from human Eps8L3
lsotype:	lgG
Specificity:	Ens81.3 Antibody detects endogenous levels of total Ens81.3

Specificity:	Eps8L3 Antibody detects endogenous levels of total Eps8L3
Cross-Reactivity:	Human, Mouse (Murine)
Purification:	The antiserum was purified by peptide affinity chromatography using SulfoLink $^{ extsf{TM}}$ Coupling
	Resin (Thermo Fisher Scientific).

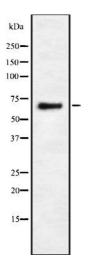
## Target Details

Target:	EPS8-Like 3 (EPS8L3)
Alternative Name:	Eps8L3 (EPS8L3 Products)
Background:	Gene: EPS8L3

Order at www.antibodies-online.com | www.antikoerper-online.de | www.anticorps-enligne.fr | www.antibodies-online.cn International: +49 (0)241 95 163 153 | USA & Canada: +1 877 302 8632 | support@antibodies-online.com Page 1/3 | Product datasheet for ABIN6261581 | 09/10/2023 | Copyright antibodies-online. All rights reserved.

Target Details	
Molecular Weight:	67kDa
Gene ID:	79574
UniProt:	Q8TE67
Application Details	
Application Notes:	WB 1:1000 IHC 1:200
Restrictions:	For Research Use only
Handling	
Format:	Liquid
Concentration:	1 mg/mL
Buffer:	Rabbit IgG in phosphate buffered saline , $$ pH 7.4, 150 $$ mM NaCl, 0.02 % sodium azide and 50 % glycerol.
Preservative:	Sodium azide
Precaution of Use:	This product contains Sodium azide: a POISONOUS AND HAZARDOUS SUBSTANCE which should be handled by trained staff only.
Storage:	-20 °C
Storage Comment:	Store at -20 °C.Stable for 12 months from date of receipt
Expiry Date:	12 months

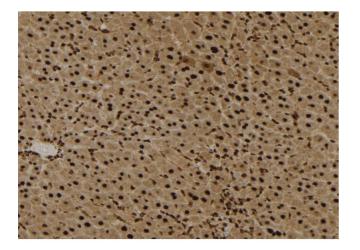
### Images



# Western Blotting

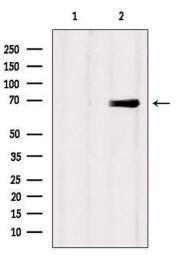
**Image 1.** Western blot analysis of Eps8L3 using COS7 whole cell lysates

Order at www.antibodies-online.com | www.antikoerper-online.de | www.anticorps-enligne.fr | www.antibodies-online.cn International: +49 (0)241 95 163 153 | USA & Canada: +1 877 302 8632 | support@antibodies-online.com Page 2/3 | Product datasheet for ABIN6261581 | 09/10/2023 | Copyright antibodies-online. All rights reserved.



#### Immunohistochemistry

**Image 2.** ABIN6272294 at 1/100 staining Mouse liver tissue by IHC-P. The sample was formaldehyde fixed and a heat mediated antigen retrieval step in citrate buffer was performed. The sample was then blocked and incubated with the antibody for 1.5 hours at 22°C. An HRP conjugated goat anti-rabbit antibody was used as the secondary.



#### Western Blotting

**Image 3.** Western blot analysis of extracts from Mouse brain, using Eps8L3 Antibody. The lane on the left was treated with blocking peptide.

Order at www.antibodies-online.com | www.antikoerper-online.de | www.anticorps-enligne.fr | www.antibodies-online.cn International: +49 (0)241 95 163 153 | USA & Canada: +1 877 302 8632 | support@antibodies-online.com Page 3/3 | Product datasheet for ABIN6261581 | 09/10/2023 | Copyright antibodies-online. All rights reserved.