# antibodies -online.com





# anti-DMRTA2 antibody





0	٧	е	۲V	ĺ	е	W	

Quantity:	100 μL
Target:	DMRTA2
Reactivity:	Human, Mouse, Rat
Host:	Rabbit
Clonality:	Polyclonal
Conjugate:	This DMRTA2 antibody is un-conjugated
Application:	Western Blotting (WB), Immunohistochemistry (IHC), Immunofluorescence (IF)

# **Product Details**

Immunogen:	Recombinant protein corresponding to Mouse DMRTA2
Cross-Reactivity:	Human, Rat
Purification:	Affinity purification

# **Target Details**

Target:	DMRTA2
Alternative Name:	DMRTA2 (DMRTA2 Products)
Background:	DMRTA2 is a 542 amino acid protein that localizes to the nucleus and contains one DM DNA-
	binding domain. Expressed testis, DMRTA2 is thought to be involved in sexual developmental
	processes during maturation. The gene encoding DMRTA2 maps to human chromosome 1,
	which spans 260 million base pairs, contains over 3,000 genes and comprises nearly 8 % of the
	human genome. Chromosome 1 houses a large number of disease-associated genes, including

# **Target Details**

	those that are involved in familial adenomatous polyposis, Stickler syndrome.
Molecular Weight:	53 kDa
Gene ID:	242620
NCBI Accession:	NP_758500
UniProt:	A2A9A2
A 1: 1: D 1:1	
Application Details	

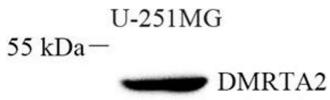
# Application Details

Application Notes:	WB (H) 1:500-1:1000, IHC/IF (M,R) 1:700-1:1400/1:600-1:1200
Restrictions:	For Research Use only

# Handling

Format:	Liquid
Buffer:	PBS, pH 7.4, 0.02 % sodium azide
Preservative:	Sodium azide
Precaution of Use:	This product contains Sodium azide: a POISONOUS AND HAZARDOUS SUBSTANCE which should be handled by trained staff only.
Storage:	-20 °C

# **Images**

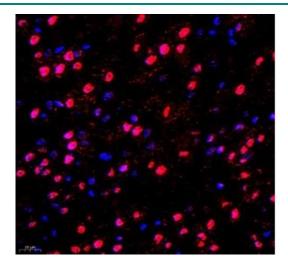


43 kDa-

34 kDa-

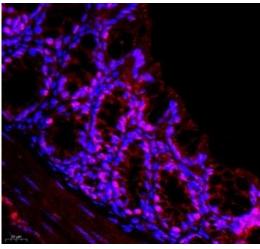
# **Western Blotting**

Image 1. Western blot analysis of DMRTA2 (ABIN7073753) at dilution of 1:500



## Immunofluorescence (Paraffin-embedded Sections)

**Image 2.** Immunofluorescence of paraffin embedded mouse brain using DMRTA2 (ABIN7073753) at dilution of 1: 650 (400x lens)



## **Immunofluorescence (Paraffin-embedded Sections)**

**Image 3.** Immunofluorescence of paraffin embedded mouse colon using DMRTA2 (ABIN7073753) at dilution of 1: 650 (400x lens)

Please check the product details page for more images. Overall 7 images are available for ABIN7073753.