antibodies .- online.com







anti-IL27 antibody



Images



()	ve	K\ /		A .
	\cup	1 V/	Щ.	V۷

Quantity:	100 μL	
Target:	IL27	
Reactivity:	Human, Mouse, Rat	
Host:	Rabbit	
Clonality:	Polyclonal	
Conjugate:	This IL27 antibody is un-conjugated	
Application:	Western Blotting (WB), Immunohistochemistry (IHC), Immunofluorescence (IF)	
Due doubt Date ile		

Product Details

Immunogen:	KLH conjugated Synthetic peptide corresponding to Mouse IL27A	
Cross-Reactivity:	Human, Rat	
Purification:	Affinity purification	

Target Details

Target:	IL27
Alternative Name:	IL-27-A (IL27 Products)
Background:	Interleukin 27 (IL-27) is a member of the IL-12 cytokine family. It is a heterodimeric cytokine
	that is composed of two distinct genes, Epstein-Barr virus-induced gene 3 (EBI3) and IL-27p28.
	IL-27 is expressed by antigen presenting cells and interacts with a specific cell-surface receptor
	complex known as IL-27 receptor (IL-27R). This receptor consists of two proteins, IL-27? and
	gp130. IL-27 induces differentiation of the diverse populations of T cells in the immune system

Target Details

	and also upregulates IL-10.	
Gene ID:	246779	
NCBI Accession:	NP_663611	
UniProt:	Q8K3I6	

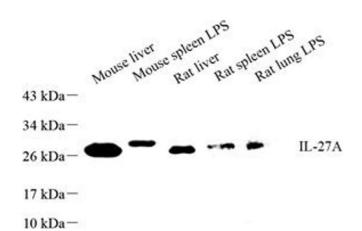
Application Details

Application Notes:	WB (M,R) 1:500-1:1000, IHC/IF (H,M) 1:400-1:1600/1:400-1:1600
Restrictions:	For Research Use only

Handling

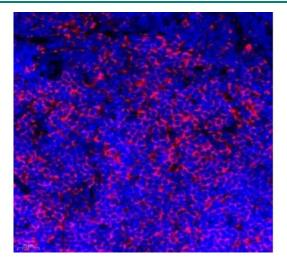
Format:	Liquid
Buffer:	PBS, pH 7.4, 0.02 % sodium azide
Preservative:	Sodium azide
Precaution of Use:	This product contains Sodium azide: a POISONOUS AND HAZARDOUS SUBSTANCE which should be handled by trained staff only.
Storage:	-20 °C

Images



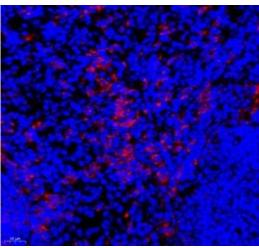
Western Blotting

Image 1. Western blot analysis of IL-27-A (ABIN7074367) at dilution of 1: 1000



Immunofluorescence (Paraffin-embedded Sections)

Image 2. Immunofluorescence of paraffin embedded mouse lymph node using IL-27A (ABIN7074367) at dilution of 1: 800 (400x lens)



Immunofluorescence (Paraffin-embedded Sections)

Image 3. Immunofluorescence of paraffin embedded mouse spleen using IL-27A (ABIN7074367) at dilution of 1: 800 (400x lens)

Please check the product details page for more images. Overall 6 images are available for ABIN7074367.