antibodies.com

Datasheet for ABIN7173805 anti-BAFF antibody (AA 76-285)

4 Images



Overview

Quantity:	100 µL
Target:	BAFF (TNFSF13B)
Binding Specificity:	AA 76-285
Reactivity:	Human
Host:	Rabbit
Clonality:	Polyclonal
Conjugate:	This BAFF antibody is un-conjugated
Application:	Western Blotting (WB), ELISA, Immunohistochemistry (IHC)

Product Details

Immunogen:	Recombinant Human Tumor necrosis factor ligand superfamily member 13B protein (76- 285AA)
Isotype:	IgG
Cross-Reactivity:	Human, Mouse
Purification:	Antigen Affinity Purified
Target Details	
Target:	BAFF (TNFSF13B)
Alternative Name:	TNFSF13B (TNFSF13B Products)

Background: Background: Cytokine that binds to TNFRSF13B/TACI and TNFRSF17/BCMA. TNFSF13/APRIL

Order at www.antibodies-online.com | www.antikoerper-online.de | www.anticorps-enligne.fr | www.antibodies-online.cn International: +49 (0)241 95 163 153 | USA & Canada: +1 877 302 8632 | support@antibodies-online.com Page 1/3 | Product datasheet for ABIN7173805 | 09/10/2023 | Copyright antibodies-online. All rights reserved. binds to the same 2 receptors. Together, they form a 2 ligands -2 receptors pathway involved in the stimulation of B- and T-cell function and the regulation of humoral immunity. A third B-cell specific BAFF-receptor (BAFFR/BR3) promotes the survival of mature B-cells and the B-cell response.

Aliases: ApoL related ligand TALL 1 antibody, B cell Activating Factor antibody, B lymphocyte stimulator antibody, B-cell-activating factor antibody, BAFF antibody, BLyS antibody, CD 257 antibody, CD257 antibody, CD257 antigen antibody, Delta BAFF antibody, Dendritic cell derived TNF like molecule antibody, Dndritic cell-derived TNF-like molecule antibody, DTL antibody, DTL precursor antibody, PRO738 antibody, soluble form antibody, TALL 1 antibody, TALL-1 antibody, TALL1 antibody, THANK antibody, TN13B_HUMAN antibody, TNF and APOL related leukocyte expressed ligand 1 antibody, TNF homolog that activates apoptosis NKFB and JNK. antibody, TNF- and APOL-related leukocyte expressed ligand 1 antibody, TNFSF13B antibody, TNFSF20 antibody, TNLG7A antibody, Tumor necrosis factor (ligand) superfamily member 13b antibody, Tumor necrosis factor ligand 7A antibody, Tumor necrosis factor superfamily member 13B antibody, UNQ401 antibody, ZTNF4 antibody

UniProt:	Q9Y275
Pathways:	NF-kappaB Signaling, Production of Molecular Mediator of Immune Response

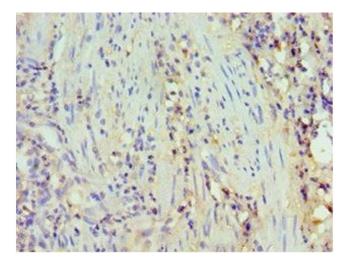
Application Details

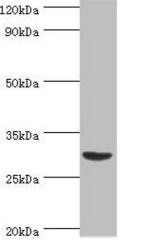
Application Notes:	Recommended dilution: WB:1:500-1:2000, IHC:1:20-1:200,
Restrictions:	For Research Use only
Handling	
Format:	Liquid

Format:	Liquid
Buffer:	PBS with 0.02 % sodium azide, 50 % glycerol, pH 7.3.
Preservative:	Sodium azide
Precaution of Use:	This product contains Sodium azide: a POISONOUS AND HAZARDOUS SUBSTANCE which should be handled by trained staff only.
Storage:	-20 °C,-80 °C

Order at www.antibodies-online.com | www.antikoerper-online.de | www.anticorps-enligne.fr | www.antibodies-online.cn International: +49 (0)241 95 163 153 | USA & Canada: +1 877 302 8632 | support@antibodies-online.com Page 2/3 | Product datasheet for ABIN7173805 | 09/10/2023 | Copyright antibodies-online. All rights reserved. Storage Comment:

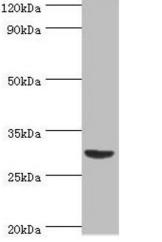
Images





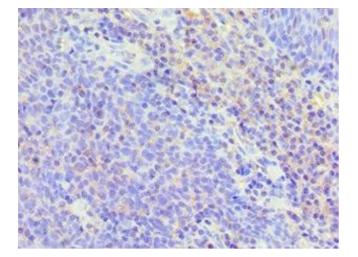
Immunohistochemistry

Image 1. Immunohistochemistry of paraffin-embedded human epityphlon tissue using ABIN7173805 at dilution of 1:100



Western Blotting

Image 2. Western blot All lanes: Tumor necrosis factor ligand superfamily member 13B antibody at 2 µg/mL + Mouse liver tissue Secondary Goat polyclonal to rabbit IgG at 1/10000 dilution Predicted band size: 32, 30, 18 kDa Observed band size: 32 kDa



Immunohistochemistry

Image 3. Immunohistochemistry of paraffin-embedded human tonsil tissue using ABIN7173805 at dilution of 1:100

Please check the product details page for more images. Overall 4 images are available for ABIN7173805.

Order at www.antibodies-online.com | www.antikoerper-online.de | www.anticorps-enligne.fr | www.antibodies-online.cn International: +49 (0)241 95 163 153 | USA & Canada: +1 877 302 8632 | support@antibodies-online.com Page 3/3 | Product datasheet for ABIN7173805 | 09/10/2023 | Copyright antibodies-online. All rights reserved.