# antibodies -online.com





Datasheet for ABIN7189493

# anti-Endoglin antibody (AA 370-430)





Go to Product page

( )	ve	K\ /		A .
	$\cup$	1 V/	-	V۷

Quantity:	100 μg
Target:	Endoglin (ENG)
Binding Specificity:	AA 370-430
Reactivity:	Human
Host:	Rabbit
Clonality:	Polyclonal
Conjugate:	This Endoglin antibody is un-conjugated
Application:	Western Blotting (WB), Immunohistochemistry (IHC), ELISA

# **Product Details**

Immunogen:	Synthetic peptide from Human protein at AA range: 370-430	
Isotype: IgG		
Cross-Reactivity:	Human	
Purification:	The antibody was affinity-purified from rabbit serum by affinity-chromatography using specific immunogen.	

# **Target Details**

Target:	Endoglin (ENG)
Alternative Name:	ENG (ENG Products)
Background:	Al528660 antibody, Al662476 antibody, CD 105 antibody, CD105 antibody, CD105 antigen

# **Target Details**

antibody, EGLN_HUMAN antibody, END antibody, Endoglin antibody, Eng antibody, FLJ41744
antibody, HHT1 antibody, ORW antibody, ORW1 antibody, Osler Rendu Weber syndrome 1
antibody, RP11 228B15.2 antibody, S endoglin antibody, S-endoglin antibody, SN6 antibody

UniProt: P17813

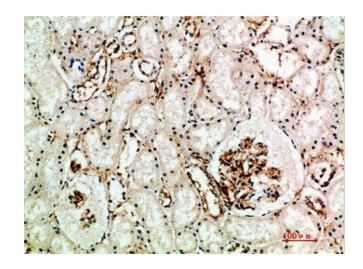
# **Application Details**

Application Notes:	WB:1:500-2000, IHC:1:50-300, ELISA:1:10000-20000,
Restrictions:	For Research Use only

# Handling


Format:	Liquid	
Buffer:	PBS, pH 7.4, containing 0.02 % sodium azide as Preservative and 50 % Glycerol.	
Preservative:	Sodium azide	
Precaution of Use:	This product contains Sodium azide: a POISONOUS AND HAZARDOUS SUBSTANCE which should be handled by trained staff only.	
Storage:	-20 °C,-80 °C	
Storage Comment:	Upon receipt, store at -20°C or -80°C. Avoid repeated freeze.	

# **Images**



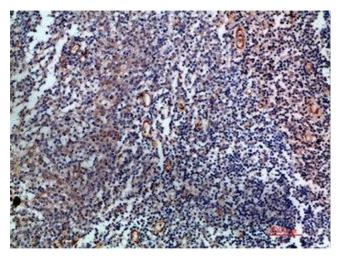
# **Immunohistochemistry**

**Image 1.** Immunohistochemical analysis of paraffinembedded human-kidney, antibody was diluted at 1:200



# **Western Blotting**

**Image 2.** Western blot analysis of K562 3T3 lysate, antibody was diluted at 500. Secondary antibody was diluted at 1:20000



# **Immunohistochemistry**

**Image 3.** Immunohistochemical analysis of paraffinembedded human-tonsil, antibody was diluted at 1:200

Please check the product details page for more images. Overall 4 images are available for ABIN7189493.