.-online.com antibodies

Datasheet for ABIN7241357 anti-FKBP8 antibody

3 Images



Overview

Quantity:	200 µL
Target:	FKBP8
Reactivity:	Human, Mouse, Rat
Host:	Rabbit
Clonality:	Polyclonal
Conjugate:	This FKBP8 antibody is un-conjugated
Application:	Western Blotting (WB), ELISA, Immunohistochemistry (IHC)

Product Details

Immunogen:	Recombinant protein of human FKBP8
Isotype:	IgG
Characteristics:	Polyclonal Antibody
Purification:	Affinity purification

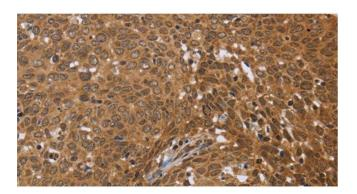
Target Details

Target:	FKBP8
Alternative Name:	FKBP8 (FKBP8 Products)
Background:	The protein encoded by this gene is a member of the immunophilin protein family, which play a role in immunoregulation and basic cellular processes involving protein folding and trafficking. Unlike the other members of the family, this encoded protein does not seem to have PPIase/rotamase activity. It may have a role in neurons associated with memory function.

Order at www.antibodies-online.com | www.antikoerper-online.de | www.anticorps-enligne.fr | www.antibodies-online.cn International: +49 (0)241 95 163 153 | USA & Canada: +1 877 302 8632 | support@antibodies-online.com Page 1/3 | Product datasheet for ABIN7241357 | 09/10/2023 | Copyright antibodies-online. All rights reserved.

Target Details	
Molecular Weight:	45 kDa
UniProt:	Q14318
Pathways:	Autophagy
Application Details	
Application Notes:	WB 1:1000-1:5000, IHC 1:100-1:300
Restrictions:	For Research Use only
Handling	
Format:	Liquid
Concentration:	0.6 mg/mL
Buffer:	PBS with 0.05 % sodium azide and 50 % glycerol, PH7.4
Preservative:	Sodium azide
Precaution of Use:	This product contains Sodium azide: a POISONOUS AND HAZARDOUS SUBSTANCE which should be handled by trained staff only.
Storage:	-20 °C
Storage Comment:	Store at -20°C. Avoid freeze / thaw cycles.


Images



Immunohistochemistry (Paraffin-embedded Sections)

Image 1. Immunohistochemistry of paraffin-embedded Human cervical cancer using FKBP8 Polyclonal Antibody at dilution of 1:50

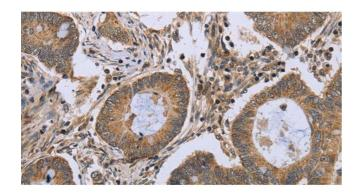
Images



Western Blotting

Image 2. Western Blot analysis of Mouse liver tissue using

FKBP8 Polyclonal Antibody at dilution of 1:1150



Immunohistochemistry (Paraffin-embedded Sections)

Image 3. Immunohistochemistry of paraffin-embedded Human colon cancer using FKBP8 Polyclonal Antibody at dilution of 1:50

Order at www.antibodies-online.com | www.antikoerper-online.de | www.anticorps-enligne.fr | www.antibodies-online.cn International: +49 (0)241 95 163 153 | USA & Canada: +1 877 302 8632 | support@antibodies-online.com Page 3/3 | Product datasheet for ABIN7241357 | 09/10/2023 | Copyright antibodies-online. All rights reserved.