antibodies -online.com







anti-Intersectin 2 antibody





\sim							
	1//	$rac{1}{2}$	`\/	L	Р	1	٨

Quantity:	200 μL
Target:	Intersectin 2 (ITSN2)
Reactivity:	Human, Mouse, Rat
Host:	Rabbit
Clonality:	Polyclonal
Conjugate:	This Intersectin 2 antibody is un-conjugated
Application:	Western Blotting (WB), Immunofluorescence (IF)

Product Details

Immunogen:	Recombinant fusion protein of human ITSN2 (NP_006268.2).
Isotype:	IgG
Characteristics:	Polyclonal Antibody
Purification:	Affinity purification

Target Details

Target:	Intersectin 2 (ITSN2)
Alternative Name:	ITSN2 (ITSN2 Products)
Background:	This gene encodes a cytoplasmic protein which contains SH3 domains. This protein is a member of a family of proteins involved in clathrin-mediated endocytosis. Intersectin 2 is thought to regulate the formation of clathrin-coated vesicles and also may function in the induction of T cell antigen receptor (TCR) endocytosis.

Target Details

Molecular Weight:	Observed_MW: 180 kDa
	Calculated_MW: 135 kDa/141 kDa/190 kDa/193 kDa
Gene ID:	50618
UniProt:	Q9NZM3

Application Details

Application Notes:	WB 1:500-1:2000 IF 1:50-1:200
Restrictions:	For Research Use only
Handling	
Format:	Liquid
Format: Concentration:	Liquid 1 mg/mL

Preservative: Sodium azide

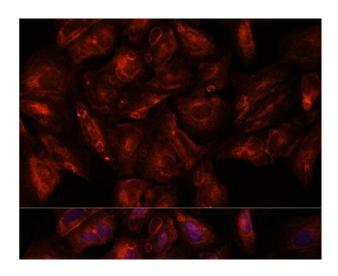
Precaution of Use: This product contains Sodium azide: a POISONOUS AND HAZARDOUS SUBSTANCE which

should be handled by trained staff only.

Storage: -20 °C

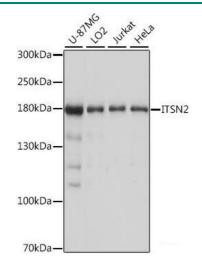
Storage Comment: Store at -20°C. Avoid freeze / thaw cycles.

Images



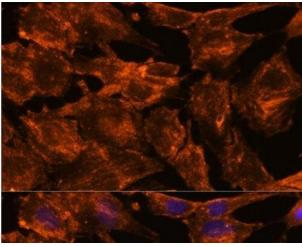
Immunofluorescence

Image 1. Immunofluorescence analysis of U-2 OS cells using ITSN2 Polyclonal Antibody at dilution of 1:100. Blue: DAPI for nuclear staining.



Western Blotting

Image 2. Western blot analysis of extracts of various cell lines using ITSN2 Polyclonal Antibody at dilution of 1:1000.



Immunofluorescence

Image 3. Immunofluorescence analysis of C6 cells using ITSN2 Polyclonal Antibody at dilution of 1:100. Blue: DAPI for nuclear staining.

Please check the product details page for more images. Overall 4 images are available for ABIN7259208.