.-online.com antibodies

Datasheet for ABIN7261938 anti-TIAL1 antibody

4 Images



Overview

Quantity:	200 μL
Target:	TIAL1
Reactivity:	Human, Mouse, Rat
Host:	Rabbit
Clonality:	Polyclonal
Conjugate:	This TIAL1 antibody is un-conjugated
Application:	Western Blotting (WB), Immunohistochemistry (IHC)

Product Details

Immunogen:	Recombinant fusion protein of human TIAL1 (NP_003243.1).
Isotype:	lgG
Characteristics:	Polyclonal Antibody
Purification:	Affinity purification

Target Details

Target:	TIAL1
Alternative Name:	TIAL1 (TIAL1 Products)
Background:	The protein encoded by this gene is a member of a family of RNA-binding proteins, has three RNA recognition motifs (RRMs), and binds adenine and uridine-rich elements in mRNA and pre-
	mRNAs of a wide range of genes. It regulates various activities including translational control,
	splicing and apoptosis. Alternate transcriptional splice variants, encoding different isoforms,

Order at www.antibodies-online.com | www.antikoerper-online.de | www.anticorps-enligne.fr | www.antibodies-online.cn International: +49 (0)241 95 163 153 | USA & Canada: +1 877 302 8632 | support@antibodies-online.com Page 1/3 | Product datasheet for ABIN7261938 | 09/09/2023 | Copyright antibodies-online. All rights reserved.

Target Details

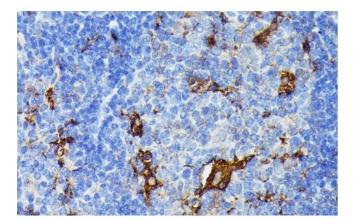
	have been characterized. The different isoforms have been show to function differently with
	respect to post-transcriptional silencing.
Molecular Weight:	Observed_MW: 47 kDa Calculated_MW: 41 kDa/43 kDa
Gene ID:	7073
UniProt:	Q01085

Application Details

Application Notes:	WB 1:500-1:2000 IHC 1:100-1:200
Restrictions:	For Research Use only

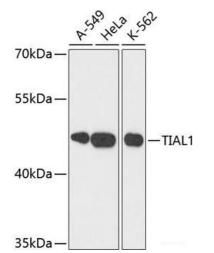
Handling

Format:	Liquid
Concentration:	1 mg/mL
Buffer:	PBS with 0.02 % sodium azide, 50 % glycerol, pH 7.3
Preservative:	Sodium azide
Precaution of Use:	This product contains Sodium azide: a POISONOUS AND HAZARDOUS SUBSTANCE which should be handled by trained staff only.
Storage:	-20 °C
Storage Comment:	Store at -20°C. Avoid freeze / thaw cycles.



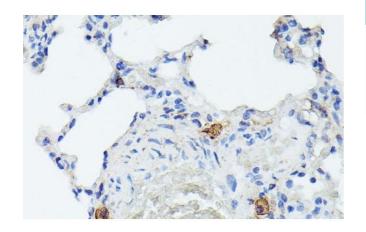
Immunohistochemistry (Paraffin-embedded Sections)

Image 1. Immunohistochemistry of paraffin-embedded Mouse spleen using TIAL1 Polyclonal Antibody at dilution of 1:100 (40x lens).



Western Blotting

Image 2. Western blot analysis of extracts of various cell lines using TIAL1 Polyclonal Antibody at dilution of 1:3000.



Immunohistochemistry (Paraffin-embedded Sections)

Image 3. Immunohistochemistry of paraffin-embedded Rat lung using TIAL1 Polyclonal Antibody at dilution of 1:100 (40x lens).

Please check the product details page for more images. Overall 4 images are available for ABIN7261938.

Order at www.antibodies-online.com | www.antikoerper-online.de | www.anticorps-enligne.fr | www.antibodies-online.cn International: +49 (0)241 95 163 153 | USA & Canada: +1 877 302 8632 | support@antibodies-online.com Page 3/3 | Product datasheet for ABIN7261938 | 09/09/2023 | Copyright antibodies-online. All rights reserved.