# antibodies .- online.com







**Images** 



Go to Product page

_					
U	V	er	V	Ie	W

Quantity:	200 μL
Target:	KHDRBS2
Reactivity:	Human, Mouse
Host:	Rabbit
Clonality:	Polyclonal
Conjugate:	This KHDRBS2 antibody is un-conjugated
Application:	Western Blotting (WB), Immunohistochemistry (IHC)

## **Product Details**

Immunogen:	A synthetic peptide of human KHDRBS2 (NP_689901.2).	
Isotype:	IgG	
Characteristics:	Polyclonal Antibody	
Purification:	Affinity purification	

# **Target Details**

Target:	KHDRBS2
Alternative Name:	KHDRBS2 (KHDRBS2 Products)
Background:	KHDRBS2 (KH RNA Binding Domain Containing, Signal Transduction Associated 2) is a Protein
	Coding gene. Diseases associated with KHDRBS2 include Atrial Septal Defect 2. Among its
	related pathways are Signaling by GPCR and Signaling by PTK6. Gene Ontology (GO)
	annotations related to this gene include nucleic acid binding and protein heterodimerization

# **Target Details**

	activity. An important paralog of this gene is KHDRBS3.
Molecular Weight:	Observed_MW: 39 kDa Calculated_MW: 38 kDa
Gene ID:	202559
UniProt:	Q5VWX1

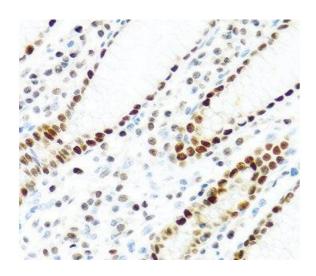
# Application Details

Application Notes:	WB 1:500-1:1000 IHC 1:100-1:200
Restrictions:	For Research Use only

# Handling

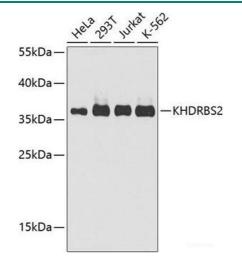
Format:	Liquid
Concentration:	1 mg/mL
Buffer:	PBS with 0.02 % sodium azide, 50 % glycerol, pH 7.3
Preservative:	Sodium azide
Precaution of Use:	This product contains Sodium azide: a POISONOUS AND HAZARDOUS SUBSTANCE which should be handled by trained staff only.
Storage:	-20 °C
Storage Comment:	Store at -20°C. Avoid freeze / thaw cycles.

### **Images**



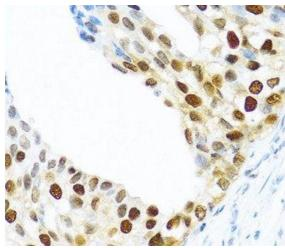
# Immunohistochemistry (Paraffin-embedded Sections)

**Image 1.** Immunohistochemistry of paraffin-embedded Human stomach using KHDRBS2 Polyclonal Antibody at dilution of 1:100 (40x lens).



### **Western Blotting**

**Image 2.** Western blot analysis of extracts of various cell lines using KHDRBS2 Polyclonal Antibody at dilution of 1:1000.



### Immunohistochemistry (Paraffin-embedded Sections)

**Image 3.** Immunohistochemistry of paraffin-embedded Human prostate cancer using KHDRBS2 Polyclonal Antibody at dilution of 1:100 (40x lens).

Please check the product details page for more images. Overall 4 images are available for ABIN7261954.