antibodies.com

Datasheet for ABIN726215 anti-PACAP-38 antibody (AA 31-38)

5 Images



Overview

Quantity:	100 µL
Target:	PACAP-38
Binding Specificity:	AA 31-38
Reactivity:	Human, Rat, Mouse
Host:	Rabbit
Clonality:	Polyclonal
Conjugate:	This PACAP-38 antibody is un-conjugated
Application:	Immunofluorescence (Cultured Cells) (IF (cc)), Immunofluorescence (Paraffin-embedded Sections) (IF (p)), ELISA, Immunohistochemistry (Frozen Sections) (IHC (fro)), Immunohistochemistry (Paraffin-embedded Sections) (IHC (p))

Product Details

Immunogen:	KLH conjugated synthetic peptide derived from human PACAP-38
lsotype:	lgG
Cross-Reactivity:	Human, Mouse, Rat
Predicted Reactivity:	Cow,Sheep,Pig
Purification:	Purified by Protein A.
Target Details	

Target:

PACAP-38

Order at www.antibodies-online.com | www.antikoerper-online.de | www.anticorps-enligne.fr | www.antibodies-online.cn International: +49 (0)241 95 163 153 | USA & Canada: +1 877 302 8632 | support@antibodies-online.com Page 1/3 | Product datasheet for ABIN726215 | 03/07/2024 | Copyright antibodies-online. All rights reserved.

Alternative Name:	PACAP-38 (PACAP-38 Products)
Background:	Synonyms: PACAP, Pituitary adenylate cyclase-activating polypeptide, ADCYAP1
	Background: Binding to its receptor activates G proteins and stimulates adenylate cyclase in
	pituitary cells. Promotes neuron projection development through the RAPGEF2/Rap1/B-
	Raf/ERK pathway.
Gene ID:	116
UniProt:	P18509
Application Details	
Application Notes:	ELISA 1:500-1000
	IHC-P 1:200-400
	IHC-F 1:100-500
	IF(IHC-P) 1:50-200
	IF(IHC-F) 1:50-200

Restrictions:

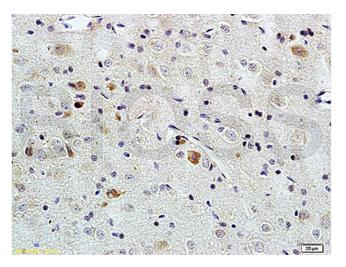
For Research Use only

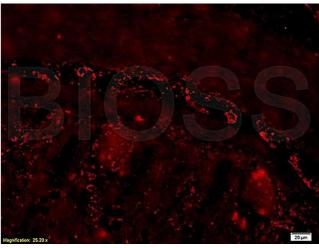
IF(ICC) 1:50-200

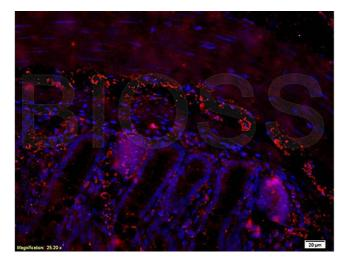
Handling

Format:	Liquid
Concentration:	1 µg/µL
Buffer:	0.01M TBS(pH 7.4) with 1 % BSA, 0.02 % Proclin300 and 50 % Glycerol.
Preservative:	ProClin
Precaution of Use:	This product contains ProClin: a POISONOUS AND HAZARDOUS SUBSTANCE, which should be handled by trained staff only.
Storage:	4 °C,-20 °C
Storage Comment:	Shipped at 4°C. Store at -20°C for one year. Avoid repeated freeze/thaw cycles.
Expiry Date:	12 months

Order at www.antibodies-online.com | www.antikoerper-online.de | www.anticorps-enligne.fr | www.antibodies-online.cn International: +49 (0)241 95 163 153 | USA & Canada: +1 877 302 8632 | support@antibodies-online.com Page 2/3 | Product datasheet for ABIN726215 | 03/07/2024 | Copyright antibodies-online. All rights reserved.







Immunohistochemistry

Image 1. Formalin-fixed and paraffin embedded rat brain tissue labeled with Rabbit Anti-PACAP-38 Polyclonal Antibody (ABIN726215), Unconjugated at 1:200 followed by conjugation to the secondary antibody and DAB staining.

Immunofluorescence

Image 2. Formalin-fixed and paraffin embedded mouse small intestine tissue labeled with Rabbit Anti-PACAP-38 Polyclonal Antibody (ABIN726215), Unconjugated at 1:200 followed by conjugation to the secondary antibody and DAB staining.

Immunofluorescence

Image 3. Formalin-fixed and paraffin embedded mouse small intestine tissue labeled with Rabbit Anti-PACAP-38 Polyclonal Antibody (ABIN726215), Unconjugated at 1:200 followed by conjugation to the secondary antibody and DAB staining.

Please check the product details page for more images. Overall 5 images are available for ABIN726215.

Order at www.antibodies-online.com | www.antikoerper-online.de | www.anticorps-enligne.fr | www.antibodies-online.cn International: +49 (0)241 95 163 153 | USA & Canada: +1 877 302 8632 | support@antibodies-online.com Page 3/3 | Product datasheet for ABIN726215 | 03/07/2024 | Copyright antibodies-online. All rights reserved.