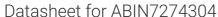
antibodies .- online.com







P-Cadherin Protein (CDH3) (AA 108-654) (His tag)

Images



Overview

Quantity:	100 μg
Target:	P-Cadherin (CDH3)
Protein Characteristics:	AA 108-654
Origin:	Human
Source:	HEK-293 Cells
Protein Type:	Recombinant
Purification tag / Conjugate:	This P-Cadherin protein is labelled with His tag.

Product Details

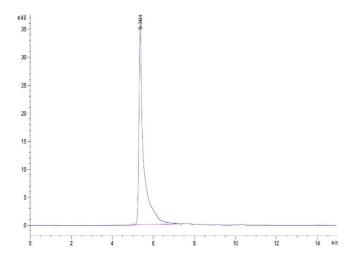
Purpose:	Human CDH3/Cadherin 3 Protein
Sequence:	Asp108-Gly654
Characteristics:	Recombinant Human CDH3/Cadherin 3 Protein is expressed from HEK293 with His tag at the C-Terminus.It contains Asp108-Gly654.
Purity:	> 95 % as determined by Tris-Bis PAGE,> 95 % as determined by HPLC
Sterility:	0.22 μm filtered
Endotoxin Level:	Less than 1EU per μg by the LAL method.

Target Details

Target:	P-Cadherin (CDH3)
Alternative Name:	CDH3 (CDH3 Products)


Target Details

ranger Betane	
Background:	Placental-Cadherin (CDH3), a cell adhesion molecule, is associated with the function of cells to bind with other cells and the extracellular matrix (ECM). CDH3 is highly expressed in many malignancies, and has been proved it could be a serum marker to monitor colorectal cancer. Inhibited CDH3 expression could upregulate E-cadherin, downregulated N-cadherin, which may control invasion and migration.
Molecular Weight:	64.32 kDa. Due to glycosylation, the protein migrates to 70-80 kDa based on Tris-Bis PAGE result.
Application Details	
Restrictions:	For Research Use only
Handling	
Format:	Lyophilized
Reconstitution:	Centrifuge the tube before opening. Reconstituting to a concentration more than 100 μ g/mL is recommended. Dissolve the lyophilized protein in distilled water.
Buffer:	Lyophilized from 0.22µm filtered solution in PBS (pH 7.4). Normally 8 % trehalose is added as protectant before lyophilization.
Storage:	-20 °C,-80 °C
Storage Comment:	-20 to -80°C for 12 months as supplied from date of receipt.,-80°C for 3-6 months after reconstitution.,2-8°C for 2-7 days after reconstitution.,Recommend to aliquot the protein into smaller quantities for optimal storage. Please minimize freeze-thaw cycles.
Expiry Date:	12 months



Size-exclusion chromatography-High Pressure Liquid Chromatography

Image 1. The purity of Human CDH3 is greater than 95 % as determined by SEC-HPLC.



SDS-PAGE

Image 2. Human CDH3 on Tris-Bis PAGE under reduced condition. The purity is greater than 95 % .