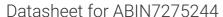
antibodies -online.com







MERTK Protein (AA 19-497) (His tag)

Images



Overview

Quantity:	100 μg
Target:	MERTK
Protein Characteristics:	AA 19-497
Origin:	Mouse
Source:	HEK-293 Cells
Protein Type:	Recombinant
Purification tag / Conjugate:	This MERTK protein is labelled with His tag.

Product Details


Purpose:	Mouse MERTK/Mer Protein
Sequence:	Gly19-Met497
Characteristics:	Recombinant Mouse MERTK/Mer Protein is expressed from HEK293 with His tag at the C-Terminus.It contains Gly19-Met497.
Purity:	> 95 % as determined by Tris-Bis PAGE,> 95 % as determined by HPLC
Sterility:	0.22 μm filtered
Endotoxin Level:	Less than 1EU per µg by the LAL method.

Target Details

Target:	MERTK
Alternative Name:	MERTK (MERTK Products)

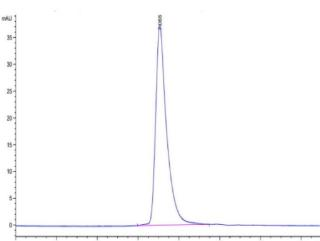
Target Details

•	
Background:	MER tyrosine kinase (MERTK) encodes a surface receptor localized at the apical membrane of the retinal pigment epithelium. It plays a critical role in photoreceptor outer segment internalization prior to phagocytosis. Mutations in MERTK have been associated with severe autosomal recessive retinal dystrophies in the RCS rat and in humans.
Molecular Weight:	53.38 kDa. Due to glycosylation, the protein migrates to 85-105 kDa based on Tris-Bis PAGE result.
UniProt:	Q60805
Pathways:	RTK Signaling
Application Details	
Restrictions:	For Research Use only
Handling	
Format:	Lyophilized
Reconstitution:	Centrifuge the tube before opening. Reconstituting to a concentration more than 100 μ g/mL is recommended. Dissolve the lyophilized protein in distilled water.
Buffer:	Lyophilized from $0.22\mu m$ filtered solution in PBS (pH 7.4). Normally 8 % trehalose is added as protectant before lyophilization.
Storage:	-20 °C,-80 °C
Storage Comment:	-20 to -80°C for 12 months as supplied from date of receipt.,-80°C for 3-6 months after reconstitution.,2-8°C for 2-7 days after reconstitution.,Recommend to aliquot the protein into smaller quantities for optimal storage. Please minimize freeze-thaw cycles.
Expiry Date:	12 months



SDS-PAGE

Image 1. Mouse MERTK on Tris-Bis PAGE under reduced condition. The purity is greater than 95 % .



Size-exclusion chromatography-High Pressure Liquid Chromatography

Image 2. The purity of Mouse MERTK is greater than 95 % as determined by SEC-HPLC.