antibodies - online.com







anti-ORM1 antibody (AA 19-201)





Overview

Quantity:	100 μL
Target:	ORM1
Binding Specificity:	AA 19-201
Reactivity:	Human
Host:	Mouse
Clonality:	Monoclonal
Conjugate:	This ORM1 antibody is un-conjugated
Application:	Western Blotting (WB), Immunohistochemistry (IHC), Immunoprecipitation (IP), Immunocytochemistry (ICC)

Product Details


Purpose:	Monoclonal Antibody to Alpha-1-Acid Glycoprotein (a1AGP)
Immunogen:	Recombinant Alpha-1-Acid Glycoprotein (a1AGP) corresdonding to Gln19~Ser201 with N-terminal His Tag
Clone:	D7
Isotype:	IgG2a kappa
Specificity:	The antibody is a mouse monoclonal antibody raised against a1AGP. It has been selected for its ability to recognize a1AGP in immunohistochemical staining and western blotting.
Cross-Reactivity:	Pig, Rat
Purification:	Protein A + Protein G affinity chromatography

Target Details

Target:	ORM1
Alternative Name:	Alpha-1-Acid Glycoprotein (ORM1 Products)
Background:	AGP1, a1-AGP, ORM1, OMD 1, Orosomucoid 1
Pathways:	Response to Growth Hormone Stimulus


Application Details	
Application Notes:	Western blotting: 0.5-2 μg/mL Immunohistochemistry: 5-20 μg/mL Immunocytochemistry: 5-20 μg/mL Optimal working dilutions must be determined by end user.
Comment:	The thermal stability is described by the loss rate. The loss rate was determined by accelerated thermal degradation test, that is, incubate the protein at 37°C for 48h, and no obvious degradation and precipitation were observed. The loss rate is less than 5% within the expiration date under appropriate storage condition.
Restrictions:	For Research Use only
Handling	
Format:	Liquid
Buffer:	0.01M PBS, pH 7.4, containing 0.05 % Proclin-300, 50 % glycerol.

Format: Liquid Buffer: 0.01M PBS, pH 7.4, containing 0.05 % Proclin-300, 50 % glycerol. Preservative: ProClin Precaution of Use: This product contains ProClin: a POISONOUS AND HAZARDOUS SUBSTANCE which should be handled by trained staff only. Storage: 4 °C,-20 °C Storage Comment: Store at 4°C for frequent use. Stored at -20°C in a manual defrost freezer for two year without detectable loss of activity. Avoid repeated freeze-thaw cycles. Expiry Date: 24 months



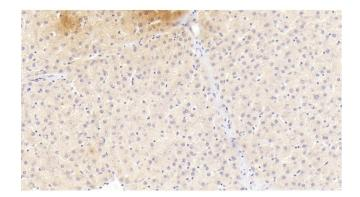
Western Blotting

Image 1. Detection of a1AGP in Rat Pancreas lysate using Monoclonal Antibody to Alpha-1-Acid Glycoprotein (a1AGP)



Western Blotting

Image 2. Detection of Recombinant a1AGP, Human using Monoclonal Antibody to Alpha-1-Acid Glycoprotein (a1AGP)



Immunohistochemistry

Image 3. Detection of a1AGP in Human Liver Tissue using Monoclonal Antibody to Alpha-1-Acid Glycoprotein (a1AGP)