antibodies -online.com







anti-REG3g antibody (AA 39-175)

Images



Overview

Quantity:	100 μL
Target:	REG3g
Binding Specificity:	AA 39-175
Reactivity:	Human
Host:	Mouse
Clonality:	Monoclonal
Conjugate:	This REG3g antibody is un-conjugated
Application:	Western Blotting (WB), Immunohistochemistry (IHC), Immunoprecipitation (IP), Immunocytochemistry (ICC)

Product Details


Purpose:	Monoclonal Antibody to Regenerating Islet Derived Protein 3 Gamma (REG3g)
Immunogen:	Recombinant Regenerating Islet Derived Protein 3 Gamma (REG3g) corresdonding to Ser39~Asp175 with N-terminal His Tag
Clone:	D9
Isotype:	IgG2a kappa
Specificity:	The antibody is a mouse monoclonal antibody raised against REG3g. It has been selected for its ability to recognize REG3g in immunohistochemical staining and western blotting.
Cross-Reactivity:	Rat
Purification:	Protein A + Protein G affinity chromatography

Target Details

Expiry Date:

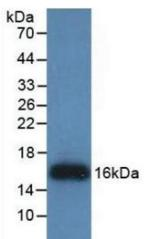
24 months

Talyet Details	
Target:	REG3g
Alternative Name:	Regenerating Islet Derived Protein 3 Gamma (REG3g Products)
Background:	REG-III, PAP1B, PAPIB, UNQ429, Pancreatitis-associated protein 1B, Regenerating islet-derived protein III-gamma
Pathways:	Activation of Innate immune Response
Application Details	
Application Notes:	Western blotting: 0.5-3 μg/mL
	Immunohistochemistry: 5-30 μg/mL
	Immunocytochemistry: 5-30 μg/mL
	Optimal working dilutions must be determined by end user.
Comment:	The thermal stability is described by the loss rate. The loss rate was determined by accelerated
	thermal degradation test, that is, incubate the protein at 37°C for 48h, and no obvious
	degradation and precipitation were observed. The loss rate is less than 5% within the expiration
	date under appropriate storage condition.
Restrictions:	For Research Use only
Handling	
Format:	Liquid
Buffer:	0.01M PBS, pH 7.4, containing 0.05 % Proclin-300, 50 % glycerol.
Preservative:	ProClin
Precaution of Use:	This product contains ProClin: a POISONOUS AND HAZARDOUS SUBSTANCE which should be
	handled by trained staff only.
Storage:	4 °C,-20 °C
Storage Comment:	Store at 4°C for frequent use. Stored at -20°C in a manual defrost freezer for two year without
	detectable loss of activity. Avoid repeated freeze-thaw cycles.
F : D :	0.4



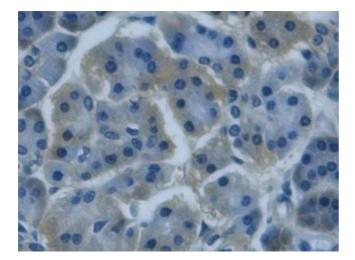
Western Blotting

Image 1. Detection of REG3g in Human Serum using Monoclonal Antibody to Regenerating Islet Derived Protein 3 Gamma (REG3g)



Western Blotting

Image 2. Detection of Recombinant REG3g, Human using Monoclonal Antibody to Regenerating Islet Derived Protein 3 Gamma (REG3g)



Immunohistochemistry

Image 3. Detection of REG3g in Human Pancreas Tissue using Monoclonal Antibody to Regenerating Islet Derived Protein 3 Gamma (REG3g)