antibodies.com

# Datasheet for ABIN7428818 anti-BMP3 antibody (AA 313-471)

4 Images



#### Overview


Quantity:	100 µL
Target:	BMP3
Binding Specificity:	AA 313-471
Reactivity:	Cow
Host:	Mouse
Clonality:	Monoclonal
Conjugate:	This BMP3 antibody is un-conjugated
Application:	Western Blotting (WB), Immunohistochemistry (IHC), Immunoprecipitation (IP), Immunocytochemistry (ICC)

## Product Details

Purpose:	Monoclonal Antibody to Bone Morphogenetic Protein 3 (BMP3)
Immunogen:	Recombinant Bone Morphogenetic Protein 3 (BMP3) corresdonding to Lys313~Ser471 (Accession # P22444)
Clone:	D3
Isotype:	IgG1 kappa
Specificity:	The antibody is a mouse monoclonal antibody raised against BMP3. It has been selected for its ability to recognize BMP3 in immunohistochemical staining and western blotting.
Cross-Reactivity:	Human, Rat
Purification:	Protein A + Protein G affinity chromatography

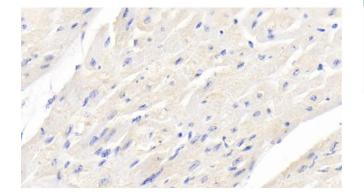
Order at www.antibodies-online.com | www.antikoerper-online.de | www.anticorps-enligne.fr | www.antibodies-online.cn International: +49 (0)241 95 163 153 | USA & Canada: +1 877 302 8632 | support@antibodies-online.com Page 1/3 | Product datasheet for ABIN7428818 | 09/09/2023 | Copyright antibodies-online. All rights reserved.

Target Details	
Target:	BMP3
Alternative Name:	Bone Morphogenetic Protein 3 (BMP3 Products)
Background:	BMP3A, BMP-3A, Osteogenic
Application Details	
Application Notes:	Western blotting: 0.5-2 µg/mL
	1:500-2000 Immunohistochemistry: 5-20 µg/mL
	1:50-200 Immunocytochemistry: 5-20 µg/mL
	1:50-200 Optimal working dilutions must be determined by end user.
Comment:	The thermal stability is described by the loss rate. The loss rate was determined by accelerated
	thermal degradation test, that is, incubate the protein at 37°C for 48h, and no obvious
	degradation and precipitation were observed. The loss rate is less than 5% within the expiration
	date under appropriate storage condition.
Restrictions:	For Research Use only
Handling	
Format:	Liquid
Buffer:	PBS, pH 7.4, containing 0.02 % Sodium azide, 50 % glycerol.
Preservative:	Sodium azide
Precaution of Use:	This product contains Sodium azide: a POISONOUS AND HAZARDOUS SUBSTANCE which
	should be handled by trained staff only.
Storage:	4 °C,-20 °C
Storage Comment:	Store at 4°C for frequent use. Stored at -20°C in a manual defrost freezer for two year without
	detectable loss of activity. Avoid repeated freeze-thaw cycles.
Expiry Date:	24 months



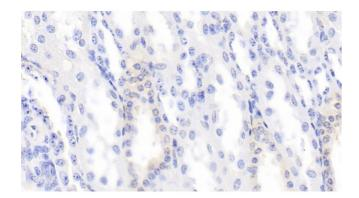
#### Western Blotting

**Image 1.** Detection of BMP3 in Hela cell lysate using Monoclonal Antibody to Bone Morphogenetic Protein 3 (BMP3)



#### Immunohistochemistry

**Image 2.** Detection of BMP3 in Bovine Cardiac Muscle Tissue using Monoclonal Antibody to Bone Morphogenetic Protein 3 (BMP3)



### Immunohistochemistry

**Image 3.** Detection of BMP3 in Bovine Kidney Tissue using Monoclonal Antibody to Bone Morphogenetic Protein 3 (BMP3)

Please check the product details page for more images. Overall 4 images are available for ABIN7428818.

Order at www.antibodies-online.com | www.antikoerper-online.de | www.anticorps-enligne.fr | www.antibodies-online.cn International: +49 (0)241 95 163 153 | USA & Canada: +1 877 302 8632 | support@antibodies-online.com Page 3/3 | Product datasheet for ABIN7428818 | 09/09/2023 | Copyright antibodies-online. All rights reserved.