
# antibodies .- online.com









Go to Product page

## Overview

Quantity:	100 μL
Target:	BNP
Reactivity:	Human
Host:	Rabbit
Clonality:	Polyclonal
Conjugate:	This BNP antibody is un-conjugated
Application:	Western Blotting (WB), Immunohistochemistry (IHC), Immunoprecipitation (IP), Immunocytochemistry (ICC)

# **Product Details**

Target:

**BNP** 

Purpose:	Polyclonal Antibody to Brain Natriuretic Peptide (BNP)
Immunogen:	OVA Conjugated Brain Natriuretic Peptide (BNP)
Isotype:	IgG
Specificity:	The antibody is a rabbit polyclonal antibody raised against BNP. It has been selected for its ability to recognize BNP in immunohistochemical staining and western blotting.
Cross-Reactivity:	Mouse, Rat
Purification:	Antigen-specific affinity chromatography followed by Protein A affinity chromatography
Target Details	

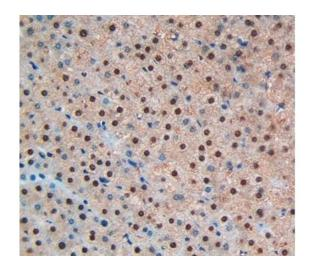
## Target Details

Expiry Date:

Target Details	
Alternative Name:	Brain Natriuretic Peptide (BNP Products)
Background:	GC-B, B-Type Natriuretic Peptide, Ventricular Natriuretic Peptide, Gamma-brain natriuretic peptide, Brain natriuretic peptide 32
Pathways:	Hormone Activity
Application Details	
Application Notes:	Western blotting: 0.5-2 μg/mL
	Immunohistochemistry: 5-20 μg/mL
	Immunocytochemistry: 5-20 μg/mL
	Optimal working dilutions must be determined by end user.
Comment:	The thermal stability is described by the loss rate. The loss rate was determined by accelerated
	thermal degradation test, that is, incubate the protein at 37°C for 48h, and no obvious
	degradation and precipitation were observed. The loss rate is less than 5% within the expiration
	date under appropriate storage condition.
Restrictions:	For Research Use only
Handling	
Format:	Liquid
Buffer:	PBS, pH 7.4, containing 0.02 % Sodium azide, 50 % glycerol.
Preservative:	Sodium azide
Precaution of Use:	This product contains Sodium azide: a POISONOUS AND HAZARDOUS SUBSTANCE which should be handled by trained staff only.
Storage:	4 °C,-20 °C
Storage Comment:	Store at 4°C for frequent use. Stored at -20°C in a manual defrost freezer for two year without

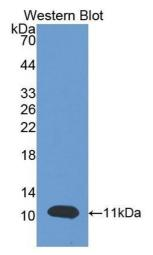
detectable loss of activity. Avoid repeated freeze-thaw cycles.

24 months



### **Immunohistochemistry**

Image 1. #VALUE!



### **Western Blotting**

Image 2. Detection of Recombinant BNP, Human using Polyclonal Antibody to Brain Natriuretic Peptide (BNP)