antibodies -online.com





anti-IGFBPI antibody (AA 112-262)

4 Images



Go to Product page

Overview

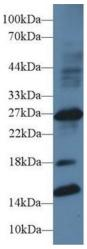
Quantity:	100 μL
Target:	IGFBPI
Binding Specificity:	AA 112-262
Reactivity:	Pig
Host:	Rabbit
Clonality:	Polyclonal
Conjugate:	This IGFBPI antibody is un-conjugated
Application:	Western Blotting (WB), Immunohistochemistry (IHC), Immunoprecipitation (IP), Immunocytochemistry (ICC)

Product Details

Purpose:	Polyclonal Antibody to Insulin Like Growth Factor Binding Protein 1 (IGFBP1)
Immunogen:	Recombinant Insulin Like Growth Factor Binding Protein 1 (IGFBP1) corresdonding to Glu112~Asn262 (Accession # Q75ZP3)
Isotype:	IgG
Specificity:	The antibody is a rabbit polyclonal antibody raised against IGFBP1. It has been selected for its ability to recognize IGFBP1 in immunohistochemical staining and western blotting.
Cross-Reactivity:	Human
Purification:	Antigen-specific affinity chromatography followed by Protein A affinity chromatography


Target Details

90. 20	
Target:	IGFBPI
Alternative Name:	Insulin Like Growth Factor Binding Protein 1 (IGFBPI Products)
Background:	IBP1, AFBP, IGF-BP25, PP12, Placental Protein 12, Amniotic Fluid Binding Protein, Alpha-
	Pregnancy-Associated Endometrial Globulin, Growth Hormone Independent-Binding Protein
Pathways:	Myometrial Relaxation and Contraction, ER-Nucleus Signaling, Growth Factor Binding
Application Details	
Application Notes:	Western blotting: 0.5-2 μg/mL Immunohistochemistry: 5-20 μg/mL Immunocytochemistry: 5-
	20 μg/mL Optimal working dilutions must be determined by end user.
Comment:	The thermal stability is described by the loss rate. The loss rate was determined by accelerated
	thermal degradation test, that is, incubate the protein at 37°C for 48h, and no obvious
	degradation and precipitation were observed. The loss rate is less than 5% within the expiration
	date under appropriate storage condition.
Restrictions:	For Research Use only
Handling	
Format:	Liquid
Buffer:	0.01M PBS, pH 7.4, containing 0.05 % Proclin-300, 50 % glycerol.
Preservative:	ProClin
Precaution of Use:	This product contains ProClin: a POISONOUS AND HAZARDOUS SUBSTANCE which should be
	handled by trained staff only.
Storage:	4 °C,-20 °C
Storage Comment:	Store at 4°C for frequent use. Stored at -20°C in a manual defrost freezer for two year without
	detectable loss of activity. Avoid repeated freeze-thaw cycles.
Expiry Date:	24 months
Storage: Storage Comment:	handled by trained staff only. 4 °C,-20 °C Store at 4°C for frequent use. Stored at -20°C in a manual defrost freezer for two year with detectable loss of activity. Avoid repeated freeze-thaw cycles.




Western Blotting

Image 1. Detection of IGFBP1 in Human Placenta lysate using Polyclonal Antibody to Insulin Like Growth Factor Binding Protein 1 (IGFBP1)



Western Blotting

Image 2. Detection of Recombinant IGFBP1, Porcine using Polyclonal Antibody to Insulin Like Growth Factor Binding Protein 1 (IGFBP1)



Western Blotting

Image 3. Detection of IGFBP1 in Porcine Liver lysate using Polyclonal Antibody to Insulin Like Growth Factor Binding Protein 1 (IGFBP1)

Please check the product details page for more images. Overall 4 images are available for ABIN7430588.