antibodies -online.com







Images



Go to Product pag

()	11/0	r\ /1	$\triangle 1 $
	$\lor \lor \vdash$	$I \vee I$	ew


Quantity:	100 μL	
Target:	MMP7	
Binding Specificity:	AA 1-267	
Reactivity:	Rat	
Host:	Rabbit	
Clonality:	Polyclonal	
Conjugate:	This MMP7 antibody is un-conjugated	
Application:	Western Blotting (WB), Immunohistochemistry (IHC), Immunoprecipitation (IP), Immunocytochemistry (ICC)	

Product Details

Purpose:	Polyclonal Antibody to Matrix Metalloproteinase 7 (MMP7)	
Immunogen:	Recombinant Matrix Metalloproteinase 7 (MMP7) corresdonding to Met1~Leu267 (Accession # P50280)	
Isotype:	IgG	
Specificity:	The antibody is a rabbit polyclonal antibody raised against MMP7. It has been selected for its ability to recognize MMP7 in immunohistochemical staining and western blotting.	
Cross-Reactivity:	Mouse	
Purification:	Antigen-specific affinity chromatography followed by Protein A affinity chromatography	


Target Details

Target Details		
Target:	MMP7	
Alternative Name:	Matrix Metalloproteinase 7 (MMP7 Products)	
Background:	MPSL1, MAT, PUMP-1, Matrilysin Uterine, Matrilysin, Matrin, Pump-1 Protease, Uterine Metalloproteinase	
Pathways:	Production of Molecular Mediator of Immune Response	
Application Details		
Application Notes:	Western blotting: 0.5-2 μg/mL	
	1:500-2000 Immunohistochemistry: 5-20 μg/mL	
	1:50-200 Immunocytochemistry: 5-20 μg/mL	
	1:50-200 Optimal working dilutions must be determined by end user.	
Comment:	The thermal stability is described by the loss rate. The loss rate was determined by accelerated	
	thermal degradation test, that is, incubate the protein at 37°C for 48h, and no obvious	
	degradation and precipitation were observed. The loss rate is less than 5% within the expiration	
	date under appropriate storage condition.	
Restrictions:	For Research Use only	
Handling		
Format:	Liquid	
Buffer:	0.01M PBS, pH 7.4, containing 0.05 % Proclin-300, 50 % glycerol.	
Preservative:	ProClin	
Precaution of Use:	This product contains ProClin: a POISONOUS AND HAZARDOUS SUBSTANCE which should be	
	handled by trained staff only.	
Storage:	4 °C,-20 °C	
Storage Comment:	Store at 4°C for frequent use. Stored at -20°C in a manual defrost freezer for two year without	
	detectable loss of activity. Avoid repeated freeze-thaw cycles.	
Expiry Date:	24 months	



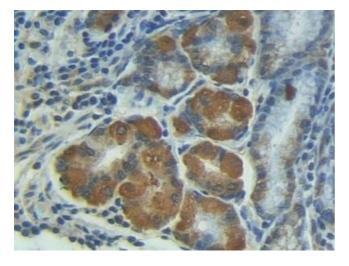
Western Blotting

Image 1. Detection of MMP7 in Rat Uterus lysate using Polyclonal Antibody to Matrix Metalloproteinase 7 (MMP7)



Western Blotting

Image 2. Detection of Recombinant MMP7, Rat using Polyclonal Antibody to Matrix Metalloproteinase 7 (MMP7)



Immunohistochemistry

Image 3. Detection of MMP7 in Human Stomach Tissue using Polyclonal Antibody to Matrix Metalloproteinase 7 (MMP7)

Please check the product details page for more images. Overall 9 images are available for ABIN7431020.