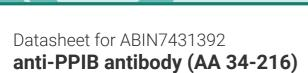
antibodies -online.com







Images



Overview


Quantity:	100 μL
Target:	PPIB
Binding Specificity:	AA 34-216
Reactivity:	Mouse
Host:	Rabbit
Clonality:	Polyclonal
Conjugate:	This PPIB antibody is un-conjugated
Application:	Western Blotting (WB), Immunohistochemistry (IHC), Immunoprecipitation (IP), Immunocytochemistry (ICC)

Product Details

Purpose:	Polyclonal Antibody to Cyclophilin B (CYPB)
Immunogen:	Recombinant Cyclophilin B (CYPB) corresdonding to Asn34~Glu216 with N-terminal His Tag
Isotype:	IgG
Specificity:	The antibody is a rabbit polyclonal antibody raised against CYPB. It has been selected for its ability to recognize CYPB in immunohistochemical staining and western blotting.
Cross-Reactivity:	Human, Rat
Purification:	Antigen-specific affinity chromatography followed by Protein A affinity chromatography


Target Details

Target:	PPIB
Alternative Name:	Cyclophilin B (PPIB Products)
Background:	PPIB, PPI-B, CYP-S1, CyP-B, SCYLP, PPlase B, Rotamase B, S-cyclophilin, Peptidylprolyl
	Isomerase B, Peptidyl-Prolyl Cis-Trans Isomerase B
Application Details	
Application Notes:	Western blotting: 0.5-2 μg/mL
	1:220-900 Immunohistochemistry: 5-20 μg/mL
	1:22-90 Immunocytochemistry: 5-20 μg/mL
	1:22-90 Optimal working dilutions must be determined by end user.
Comment:	The thermal stability is described by the loss rate. The loss rate was determined by accelerated
	thermal degradation test, that is, incubate the protein at 37°C for 48h, and no obvious
	degradation and precipitation were observed. The loss rate is less than 5% within the expiration
	date under appropriate storage condition.
Restrictions:	For Research Use only
Handling	
Format:	Liquid
Buffer:	0.01M PBS, pH 7.4, containing 0.05 % Proclin-300, 50 % glycerol.
Preservative:	ProClin
Precaution of Use:	This product contains ProClin: a POISONOUS AND HAZARDOUS SUBSTANCE which should be
	handled by trained staff only.
Storage:	4 °C,-20 °C
Storage Comment:	Store at 4°C for frequent use. Stored at -20°C in a manual defrost freezer for two year without
	detectable loss of activity. Avoid repeated freeze-thaw cycles.
Expiry Date:	24 months



Western Blotting

Image 1. Detection of CYPB in Mouse Liver lysate using Polyclonal Antibody to Cyclophilin B (CYPB)



Western Blotting

Image 2. Detection of Recombinant CYPB, Mouse using Polyclonal Antibody to Cyclophilin B (CYPB)



Immunohistochemistry

Image 3. Detection of CYPB in Mouse Heart Tissue using Polyclonal Antibody to Cyclophilin B (CYPB)

Please check the product details page for more images. Overall 9 images are available for ABIN7431392.