antibodies - online.com







anti-GAL4 antibody (AA 1-323)



Images



Overview


Quantity:	100 μL
Target:	GAL4 (LGALS4)
Binding Specificity:	AA 1-323
Reactivity:	Human
Host:	Rabbit
Clonality:	Polyclonal
Conjugate:	This GAL4 antibody is un-conjugated
Application:	Western Blotting (WB), Immunohistochemistry (IHC), Immunoprecipitation (IP), Immunocytochemistry (ICC)

Product Details

Purpose:	Polyclonal Antibody to Galectin 4 (GAL4)
Immunogen:	Recombinant Galectin 4 (GAL4) corresdonding to Met1~Ile323 (Accession # P56470)
Isotype:	IgG
Specificity:	The antibody is a rabbit polyclonal antibody raised against GAL4. It has been selected for its ability to recognize GAL4 in immunohistochemical staining and western blotting.
Cross-Reactivity:	Mouse
Purification:	Antigen-specific affinity chromatography followed by Protein A affinity chromatography


Target Details

Target:	GAL4 (LGALS4)
Alternative Name:	Galectin 4 (LGALS4 Products)
Background:	LGALS4, Lactose-Binding Lectin 4, L-36 Lactose-Binding Protein, L36LBP, Lectin, Galactoside-
	Binding Soluble 4
Application Details	
Application Notes:	Western blotting: 0.5-2 μg/mL
	1:500-2000 Immunohistochemistry: 5-20 μg/mL
	1:50-200 Immunocytochemistry: 5-20 μg/mL
	1:50-200 Optimal working dilutions must be determined by end user.
Comment:	The thermal stability is described by the loss rate. The loss rate was determined by accelerated
	thermal degradation test, that is, incubate the protein at 37°C for 48h, and no obvious
	degradation and precipitation were observed. The loss rate is less than 5% within the expiration
	date under appropriate storage condition.
Restrictions:	For Research Use only
Handling	
Format:	Liquid
Buffer:	0.01M PBS, pH 7.4, containing 0.05 % Proclin-300, 50 % glycerol.
Preservative:	ProClin
Precaution of Use:	This product contains ProClin: a POISONOUS AND HAZARDOUS SUBSTANCE which should be
	handled by trained staff only.
Storage:	4 °C,-20 °C
Storage Comment:	Store at 4°C for frequent use. Stored at -20°C in a manual defrost freezer for two year without
	detectable loss of activity. Avoid repeated freeze-thaw cycles.
Expiry Date:	24 months



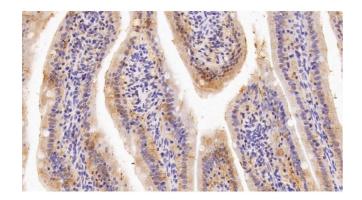
Western Blotting

Image 1. Detection of GAL4 in Mouse Cerebellum lysate using Polyclonal Antibody to Galectin 4 (GAL4)



Western Blotting

Image 2. Detection of Recombinant GAL4, Human using Polyclonal Antibody to Galectin 4 (GAL4)



Immunohistochemistry

Image 3. Detection of GAL4 in Rat Small intestine Tissue using Polyclonal Antibody to Galectin 4 (GAL4)

Please check the product details page for more images. Overall 5 images are available for ABIN7431569.