antibodies -online.com





anti-GSTT2 antibody (AA 16-242)





Go to Product page

1//(

Quantity:	100 μL	
Target:	GSTT2	
Binding Specificity:	AA 16-242	
Reactivity:	Rat	
Host:	Rabbit	
Clonality:	Polyclonal	
Conjugate:	This GSTT2 antibody is un-conjugated	
Application:	Western Blotting (WB), Immunohistochemistry (IHC), Immunoprecipitation (IP), Immunocytochemistry (ICC)	

Product Details

Purpose:	Polyclonal Antibody to Glutathione S Transferase Theta 2 (GSTt2)	
Immunogen:	Recombinant Glutathione S Transferase Theta 2 (GSTt2) corresdonding to Ala16~Arg242 (Accession # P30713)	
Isotype:	IgG	
Specificity:	The antibody is a rabbit polyclonal antibody raised against GSTt2. It has been selected for ability to recognize GSTt2 in immunohistochemical staining and western blotting.	
Cross-Reactivity:	Mouse	
Purification:	Antigen-specific affinity chromatography followed by Protein A affinity chromatography	

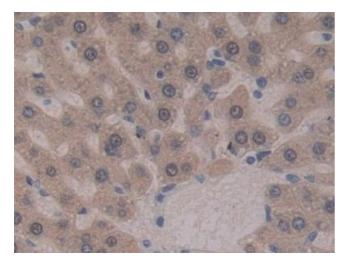
Target Details

Expiry Date:

Target Details			
Target:	GSTT2		
Alternative Name:	Glutathione S Transferase Theta 2 (GSTT2 Products)		
Background:	GST-T2, Glutathione S-transferase theta 2, isoform CRA_b		
Pathways:	Myometrial Relaxation and Contraction, Autophagy		
Application Details			
Application Notes:	Western blotting: 0.5-5 μg/mL Immunohistochemistry: 5-20 μg/mL Immunocytochemistry: 5-		
	20 μg/mL Optimal working dilutions must be determined by end user.		
Comment:	The thermal stability is described by the loss rate. The loss rate was determined by accelerated		
	thermal degradation test, that is, incubate the protein at 37°C for 48h, and no obvious		
	degradation and precipitation were observed. The loss rate is less than 5% within the expiration		
	date under appropriate storage condition.		
Restrictions:	For Research Use only		
Handling			
Format:	Liquid		
Buffer:	0.01M PBS, pH 7.4, containing 0.05 % Proclin-300, 50 % glycerol.		
Preservative:	ProClin		
Precaution of Use:	This product contains ProClin: a POISONOUS AND HAZARDOUS SUBSTANCE which should be		
	handled by trained staff only.		
Storage:	4 °C,-20 °C		
Storage Comment:	Store at 4°C for frequent use. Stored at -20°C in a manual defrost freezer for two year without		


detectable loss of activity. Avoid repeated freeze-thaw cycles.

24 months



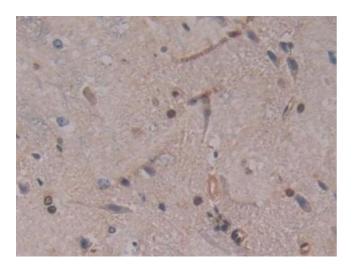
Immunohistochemistry

Image 1. Detection of GSTt2 in Rat Liver Tissue using Polyclonal Antibody to Glutathione S Transferase Theta 2 (GSTt2)



Western Blotting

Image 2. Detection of Recombinant GSTt2, Rat using Polyclonal Antibody to Glutathione S Transferase Theta 2 (GSTt2)



Immunohistochemistry

Image 3. Detection of GSTt2 in Rat Spinal cord Tissue using Polyclonal Antibody to Glutathione S Transferase Theta 2 (GSTt2)

Please check the product details page for more images. Overall 6 images are available for ABIN7432199.