antibodies .- online.com





anti-Coagulation Factor V antibody (AA 463-715)



Images



Overview


Quantity:	100 μL
Target:	Coagulation Factor V (F5)
Binding Specificity:	AA 463-715
Reactivity:	Human
Host:	Rabbit
Clonality:	Polyclonal
Conjugate:	This Coagulation Factor V antibody is un-conjugated
Application:	Western Blotting (WB), Immunohistochemistry (IHC), Immunoprecipitation (IP), Immunocytochemistry (ICC)

Product Details

Purpose:	Polyclonal Antibody to Coagulation Factor V (F5)
Immunogen:	Recombinant Coagulation Factor V (F5) corresdonding to Phe463~Pro715 with N-terminal His Tag
Isotype:	IgG
Specificity:	The antibody is a rabbit polyclonal antibody raised against F5. It has been selected for its ability to recognize F5 in immunohistochemical staining and western blotting.
Cross-Reactivity:	Mouse
Purification:	Antigen-specific affinity chromatography followed by Protein A affinity chromatography

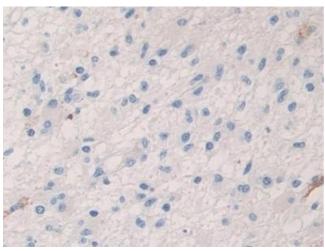
Target Details

Target:	Coagulation Factor V (F5)
Alternative Name:	Coagulation Factor V (F5 Products)
Background:	FV, FVL, PCCF, Proaccelerin, Labile Factor, Factor V Leiden, Accelerator Globulin, Activated
	protein C cofactor, Proaccelerin, labile factor
Application Details	
Application Notes:	Western blotting: 0.5-2 μg/mL
	1:270-1100 Immunohistochemistry: 5-20 μg/mL
	1:27-110 Immunocytochemistry: 5-20 µg/mL
	1:27-110 Optimal working dilutions must be determined by end user.
Comment:	The thermal stability is described by the loss rate. The loss rate was determined by accelerated
	thermal degradation test, that is, incubate the protein at 37°C for 48h, and no obvious
	degradation and precipitation were observed. The loss rate is less than 5% within the expiration
	date under appropriate storage condition.
Restrictions:	For Research Use only
Handling	
Format:	Liquid
Buffer:	0.01M PBS, pH 7.4, containing 0.05 % Proclin-300, 50 % glycerol.
Preservative:	ProClin
Precaution of Use:	This product contains ProClin: a POISONOUS AND HAZARDOUS SUBSTANCE which should be
	handled by trained staff only.
Storage:	4 °C,-20 °C
Storage Comment:	Store at 4°C for frequent use. Stored at -20°C in a manual defrost freezer for two year without
	detectable loss of activity. Avoid repeated freeze-thaw cycles.
Expiry Date:	24 months



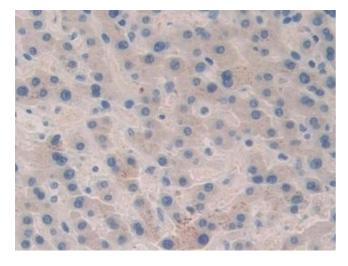
Western Blotting

Image 1. Detection of F5 in Human Serum using Polyclonal Antibody to Coagulation Factor V (F5)



Immunohistochemistry

Image 2. Detection of F5 in Human Glioma Tissue using Polyclonal Antibody to Coagulation Factor V (F5)



Immunohistochemistry

Image 3. Detection of F5 in Human Liver cancer Tissue using Polyclonal Antibody to Coagulation Factor V (F5)

Please check the product details page for more images. Overall 5 images are available for ABIN7432364.