antibodies - online.com







anti-PODXL antibody (AA 171-404)





Overview

Quantity:	100 μL
Target:	PODXL
Binding Specificity:	AA 171-404
Reactivity:	Mouse
Host:	Rabbit
Clonality:	Polyclonal
Conjugate:	This PODXL antibody is un-conjugated
Application:	Western Blotting (WB), Immunohistochemistry (IHC), Immunoprecipitation (IP), Immunocytochemistry (ICC)

Product Details

Purpose:	Polyclonal Antibody to Podocalyxin (PODXL)
Immunogen:	Recombinant Podocalyxin (PODXL) corresdonding to Pro171~Ser404 (Accession # Q9R0M4)
Isotype:	IgG
Specificity:	The antibody is a rabbit polyclonal antibody raised against PODXL. It has been selected for its ability to recognize PODXL in immunohistochemical staining and western blotting.
Cross-Reactivity:	Human, Rat
Purification:	Antigen-specific affinity chromatography followed by Protein A affinity chromatography

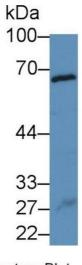
Target Details

Target:	PODXL
Alternative Name:	Podocalyxin (PODXL Products)
Background:	Gp200, PCLP, PC, PCX, Podocalyxin Like Protein 1, GCTM-2 antigen
Pathways:	Tube Formation

Application Details


Application Details	
Application Notes:	Western blotting: 0.5-2 μg/mL Immunohistochemistry: 5-20 μg/mL Immunocytochemistry: 5-20 μg/mL Optimal working dilutions must be determined by end user.
Comment:	The thermal stability is described by the loss rate. The loss rate was determined by accelerated thermal degradation test, that is, incubate the protein at 37°C for 48h, and no obvious degradation and precipitation were observed. The loss rate is less than 5% within the expiration date under appropriate storage condition.
Restrictions:	For Research Use only
Handling	
Format:	Liquid
Buffer:	PBS, pH 7.4, containing 0.02 % Sodium azide, 50 % glycerol.

Format:	Liquid
Buffer:	PBS, pH 7.4, containing 0.02 % Sodium azide, 50 % glycerol.
Preservative:	Sodium azide
Precaution of Use:	This product contains Sodium azide: a POISONOUS AND HAZARDOUS SUBSTANCE which should be handled by trained staff only.
Storage:	4 °C,-20 °C
Storage Comment:	Store at 4°C for frequent use. Stored at -20°C in a manual defrost freezer for two year without detectable loss of activity. Avoid repeated freeze-thaw cycles.
Expiry Date:	24 months



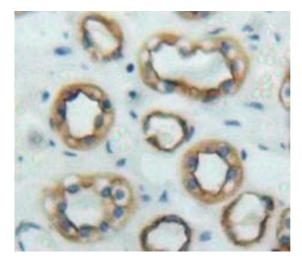
Western Blotting

Image 1. Detection of PODXL in Mouse Cerebrum lysate using Polyclonal Antibody to Podocalyxin (PODXL)



Western Blotting

Image 2. Detection of Recombinant PCX, Mouse using Polyclonal Antibody to Podocalyxin (PODXL)



Immunohistochemistry

Image 3. #VALUE!

Please check the product details page for more images. Overall 4 images are available for ABIN7432565.