antibodies -online.com





anti-ITLN1/Omentin antibody (AA 28-270)



Images



Go to Product page

Overview

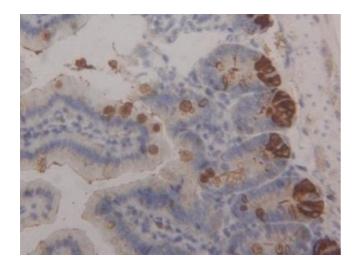
Quantity:	100 μL
Target:	ITLN1/Omentin (ITLN1)
Binding Specificity:	AA 28-270
Reactivity:	Mouse
Host:	Rabbit
Clonality:	Polyclonal
Conjugate:	This ITLN1/Omentin antibody is un-conjugated
Application:	Western Blotting (WB), Immunohistochemistry (IHC), Immunoprecipitation (IP), Immunocytochemistry (ICC)

Product Details

Purpose:	Polyclonal Antibody to Intelectin 1 (ITLN1)
Immunogen:	Recombinant Intelectin 1 (ITLN1) corresdonding to Arg28~Gly270 with N-terminal His Tag
Isotype:	IgG
Specificity:	The antibody is a rabbit polyclonal antibody raised against ITLN1. It has been selected for its ability to recognize ITLN1 in immunohistochemical staining and western blotting.
Cross-Reactivity:	Human, Rat
Purification:	Antigen-specific affinity chromatography followed by Protein A affinity chromatography


Target Details

ranger z erame	
Target:	ITLN1/Omentin (ITLN1)
Alternative Name:	Intelectin 1 (ITLN1 Products)
Background:	HL1, INTL, ITLN, LFR, HIntL, Omentin, Intelectin 1, Galactofuranose Binding, Intestinal Lactoferrin Receptor, Endothelial lectin HL-1
Application Details	
Application Notes:	Western blotting: 0.5-2 μg/mL
	Immunohistochemistry: 5-20 μg/mL
	Immunocytochemistry: 5-20 μg/mL
	Optimal working dilutions must be determined by end user.
Comment:	The thermal stability is described by the loss rate. The loss rate was determined by accelerated
	thermal degradation test, that is, incubate the protein at 37°C for 48h, and no obvious
	degradation and precipitation were observed. The loss rate is less than 5% within the expiration
	date under appropriate storage condition.
Restrictions:	For Research Use only
Handling	
Format:	Liquid
Buffer:	PBS, pH 7.4, containing 0.01 % SKL, 1 mM DTT, 5 % Trehalose and Proclin300.
Preservative:	Dithiothreitol (DTT), ProClin
Precaution of Use:	This product contains ProClin and Dithiothreitol (DTT): POISONOUS AND HAZARDOUS
	SUBSTANCES which should be handled by trained staff only.
Storage:	4 °C,-20 °C
Storage Comment:	Store at 4°C for frequent use. Stored at -20°C in a manual defrost freezer for two year without
	detectable loss of activity. Avoid repeated freeze-thaw cycles.
Expiry Date:	24 months



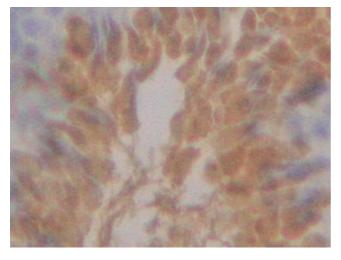
Immunohistochemistry

Image 1. Detection of ITLN1 in Mouse Small intestine Tissue using Polyclonal Antibody to Intelectin 1 (ITLN1)



Western Blotting

Image 2. Detection of Recombinant ITLN1, Mouse using Polyclonal Antibody to Intelectin 1 (ITLN1)



Immunohistochemistry

Image 3. Detection of ITLN1 in Mouse Testis Tissue using Polyclonal Antibody to Intelectin 1 (ITLN1)

Please check the product details page for more images. Overall 5 images are available for ABIN7432901.