antibodies -online.com





anti-OTC antibody (AA 78-129)



Images



Go to Product page

()	11/0	r\ /1	$\triangle 1 $
	$\lor \lor \vdash$	$I \vee I$	ew


Quantity:	100 μL	
Target:	OTC	
Binding Specificity:	AA 78-129	
Reactivity:	Human	
Host:	Rabbit	
Clonality:	Polyclonal	
Conjugate:	This OTC antibody is un-conjugated	
Application:	Western Blotting (WB), Immunohistochemistry (IHC), Immunoprecipitation (IP), Immunocytochemistry (ICC)	

Product Details

Purpose:	Polyclonal Antibody to Ornithine Transcarbamylase (OTC)	
Immunogen:	Recombinant Ornithine Transcarbamylase (OTC) corresdonding to Gln78~Arg129 plus LSWCPCCESLRPHSSTTTTTTEIRLLTKPERKLSWLLPPLSNN with N-terminal His Tag	
Isotype:	IgG	
Specificity:	The antibody is a rabbit polyclonal antibody raised against OTC. It has been selected for its ability to recognize OTC in immunohistochemical staining and western blotting.	
Cross-Reactivity:	Mouse, Rat	
Purification:	Antigen-specific affinity chromatography followed by Protein A affinity chromatography	


Target Details

Target:	OTC	
Alternative Name:	Ornithine Transcarbamylase (OTC Products)	
Background:	OCTD, OCT, OTCase, Ornithine Transcarbamylase, Ornithine Carbamoyltransferase	
Application Details		
Application Notes:	Western blotting: 0.5-2 μg/mL	
	Immunohistochemistry: 5-20 μg/mL	
	Immunocytochemistry: 5-20 μg/mL	
	Optimal working dilutions must be determined by end user.	
Comment:	The thermal stability is described by the loss rate. The loss rate was determined by accelerated	
	thermal degradation test, that is, incubate the protein at 37°C for 48h, and no obvious	
	degradation and precipitation were observed. The loss rate is less than 5% within the expiration	
	date under appropriate storage condition.	
Restrictions:	For Research Use only	
Handling		
Format:	Liquid	
Buffer:	PBS, pH 7.4, containing 0.02 % Sodium azide, 50 % glycerol.	
Preservative:	Sodium azide	
Precaution of Use:	This product contains Sodium azide: a POISONOUS AND HAZARDOUS SUBSTANCE which	
	should be handled by trained staff only.	
Storage:	4 °C,-20 °C	
Storage Comment:	Store at 4°C for frequent use. Stored at -20°C in a manual defrost freezer for two year without	
	detectable loss of activity. Avoid repeated freeze-thaw cycles.	
Expiry Date:	24 months	



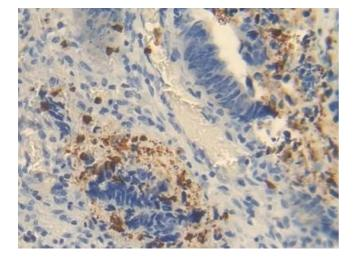
Western Blotting

Image 1. Detection of OTC in Mouse Liver lysate using Polyclonal Antibody to Ornithine Transcarbamylase (OTC)



Western Blotting

Image 2. Detection of Recombinant OCT, Human using Polyclonal Antibody to Ornithine Transcarbamylase (OTC)



Immunohistochemistry

Image 3. Detection of OTC in Human Colorectal cancer Tissue using Polyclonal Antibody to Ornithine Transcarbamylase (OTC)

Please check the product details page for more images. Overall 9 images are available for ABIN7433690.