antibodies -online.com





anti-IL13RA2 antibody (AA 228-338)





Go to Product page

Overview

Quantity:	100 μL
Target:	IL13RA2
Binding Specificity:	AA 228-338
Reactivity:	Mouse
Host:	Rabbit
Clonality:	Polyclonal
Conjugate:	This IL13RA2 antibody is un-conjugated
Application:	Western Blotting (WB), Immunohistochemistry (IHC), Immunoprecipitation (IP), Immunocytochemistry (ICC)

Product Details

Purpose:	Polyclonal Antibody to Interleukin 13 Receptor Alpha 2 (IL13Ra2)
Immunogen:	Recombinant Interleukin 13 Receptor Alpha 2 (IL13Ra2) corresdonding to Asn228~Ile338 with N-terminal His Tag
Isotype:	IgG
Specificity:	The antibody is a rabbit polyclonal antibody raised against IL13Ra2. It has been selected for its ability to recognize IL13Ra2 in immunohistochemical staining and western blotting.
Cross-Reactivity:	Rat
Purification:	Antigen-specific affinity chromatography followed by Protein A affinity chromatography

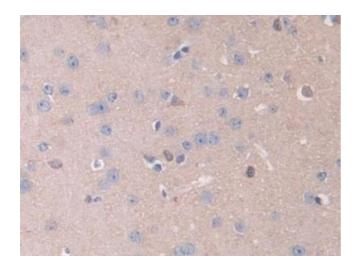
Target Details

- Target Details	
Target:	IL13RA2
Alternative Name:	Interleukin 13 Receptor Alpha 2 (IL13RA2 Products)
Background:	CD213A2, CD213-A2, IL13R-A2, IL13-RA2, IL13-R, IL13-BP
Application Details	
Application Notes:	Western blotting: 0.5-2 μg/mL Immunohistochemistry: 5-20 μg/mL Immunocytochemistry: 5-

Application Notes:	Western blotting: 0.5-2 μg/mL Immunohistochemistry: 5-20 μg/mL Immunocytochemistry: 5-
	20 μg/mL Optimal working dilutions must be determined by end user.
Comment:	The thermal stability is described by the loss rate. The loss rate was determined by accelerated
	thermal degradation test, that is, incubate the protein at 37°C for 48h, and no obvious
	degradation and precipitation were observed. The loss rate is less than 5% within the expiration
	date under appropriate storage condition.
Restrictions:	For Research Use only


Handling

Format:	Liquid
Buffer:	0.01M PBS, pH 7.4, containing 0.05 % Proclin-300, 50 % glycerol.
Preservative:	ProClin
Precaution of Use:	This product contains ProClin: a POISONOUS AND HAZARDOUS SUBSTANCE which should be handled by trained staff only.
Storage:	4 °C,-20 °C
Storage Comment:	Store at 4°C for frequent use. Stored at -20°C in a manual defrost freezer for two year without detectable loss of activity. Avoid repeated freeze-thaw cycles.
Expiry Date:	24 months



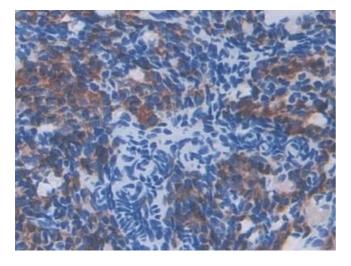
Immunohistochemistry

Image 1. Detection of IL13Ra2 in Mouse Cerebrum Tissue using Polyclonal Antibody to Interleukin 13 Receptor Alpha 2 (IL13Ra2)



Western Blotting

Image 2. Detection of Recombinant IL13Ra2, Mouse using Polyclonal Antibody to Interleukin 13 Receptor Alpha 2 (IL13Ra2)



Immunohistochemistry

Image 3. Detection of IL13Ra2 in Mouse Ovary Tissue using Polyclonal Antibody to Interleukin 13 Receptor Alpha 2 (IL13Ra2)

Please check the product details page for more images. Overall 4 images are available for ABIN7433879.