
antibodies -online.com





anti-CRYAB antibody (AA 1-175)







Go to Product page

_					
U	V	er	VI	е	W

Quantity:	100 μL
Target:	CRYAB
Binding Specificity:	AA 1-175
Reactivity:	Human
Host:	Rabbit
Clonality:	Polyclonal
Application:	Western Blotting (WB), Immunohistochemistry (IHC), Immunocytochemistry (ICC), Immunoprecipitation (IP)

Product Details


Purpose:	Polyclonal Antibody to Crystallin Alpha B (CRYaB)	
Immunogen:	Recombinant Crystallin Alpha B (CRYaB) corresdonding to Met1~Lys175 with N-terminal His Tag	
Isotype:	IgG	
Specificity:	The antibody is a rabbit polyclonal antibody raised against CRYaB. It has been selected for its ability to recognize CRYaB in immunohistochemical staining and western blotting.	
Cross-Reactivity:	Mouse, Pig, Rat	
Purification:	Antigen-specific affinity chromatography followed by Protein A affinity chromatography	

Target Details

		CRYAB	Target:
--	--	-------	---------


Target Details

9	
Alternative Name:	Crystallin Alpha B (CRYAB Products)
Background:	CRY-AB, CRYA-B, CRYA2, CTPP2, HSPB5, Heat shock protein beta-5, Renal carcinoma antigen
	NY-REN-27, Rosenthal fiber component
Application Details	
Application Notes:	Western blotting: 0.5-3 μg/mL
	Immunohistochemistry: 5-30 μg/mL
	Immunocytochemistry: 5-30 μg/mL
	Optimal working dilutions must be determined by end user.
Comment:	The thermal stability is described by the loss rate. The loss rate was determined by accelerated
	thermal degradation test, that is, incubate the protein at 37°C for 48h, and no obvious
	degradation and precipitation were observed. The loss rate is less than 5% within the expiration
	date under appropriate storage condition.
Restrictions:	For Research Use only
Handling	
Format:	Liquid
Buffer:	0.01M PBS, pH 7.4, containing 0.05 % Proclin-300, 50 % glycerol.
Preservative:	ProClin
Precaution of Use:	This product contains ProClin: a POISONOUS AND HAZARDOUS SUBSTANCE which should be
	handled by trained staff only.
Storage:	4 °C,-20 °C
Storage Comment:	Store at 4°C for frequent use. Stored at -20°C in a manual defrost freezer for two year without
	detectable loss of activity. Avoid repeated freeze-thaw cycles.
Expiry Date:	24 months



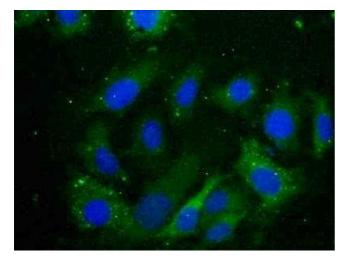
Western Blotting

Image 1. Detection of CRYaB in Mouse Heart lysate using Polyclonal Antibody to Crystallin Alpha B (CRYaB)



Western Blotting

Image 2. Detection of Recombinant CRYaB, Human using Polyclonal Antibody to Crystallin Alpha B (CRYaB)



Immunofluorescence

Image 3. Detection of CRYaB in Human U2OS Cell using Polyclonal Antibody to Crystallin Alpha B (CRYaB)

Please check the product details page for more images. Overall 8 images are available for ABIN7435256.