# antibodies -online.com







**Images** 



Go to Product page

## Overview

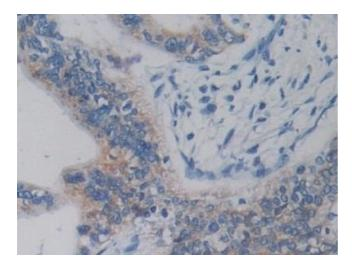
Quantity:	100 μL
Target:	DCLK1
Binding Specificity:	AA 390-647
Reactivity:	Human
Host:	Rabbit
Clonality:	Polyclonal
Conjugate:	This DCLK1 antibody is un-conjugated
Application:	Western Blotting (WB), ELISA, Immunocytochemistry (ICC), Immunohistochemistry (Paraffinembedded Sections) (IHC (p)), Immunohistochemistry (Frozen Sections) (IHC (fro))

# **Product Details**

Purpose:	Polyclonal Antibody to Doublecortin Like Kinase 1 (DCLK1)
Immunogen:	Recombinant Doublecortin Like Kinase 1 (DCLK1) corresdonding to Tyr390~Val647
Isotype:	IgG
Specificity:	The antibody is a rabbit polyclonal antibody raised against DCLK1. It has been selected for its ability to recognize DCLK1 in immunohistochemical staining and western blotting.
Cross-Reactivity:	Mouse, Pig, Rat
Purification:	Antigen-specific affinity chromatography followed by Protein A affinity chromatography


# **Target Details**

Target:	DCLK1
Alternative Name:	Doublecortin Like Kinase 1 (DCLK1 Products)
Background:	DCDC3A, DCLK, DCAMKL1, Doublecortin And CaM Kinase-Like 1, Doublecortin domain-
	containing protein 3A, Doublecortin-like and CAM kinase-like 1
Application Details	
Application Notes:	Western blotting: 0.5-2 μg/mL
	Immunohistochemistry: 5-20 μg/mL
	Immunocytochemistry: 5-20 μg/mL
	Optimal working dilutions must be determined by end user.
Comment:	The thermal stability is described by the loss rate. The loss rate was determined by accelerated
	thermal degradation test, that is, incubate the protein at 37°C for 48h, and no obvious
	degradation and precipitation were observed. The loss rate is less than 5% within the expiration
	date under appropriate storage condition.
Restrictions:	For Research Use only
Handling	
Format:	Liquid
Buffer:	0.01M PBS, pH 7.4, containing 0.05 % Proclin-300, 50 % glycerol.
Preservative:	ProClin
Precaution of Use:	This product contains ProClin: a POISONOUS AND HAZARDOUS SUBSTANCE which should be
	handled by trained staff only.
Storage:	4 °C,-20 °C
Storage Comment:	Store at 4°C for frequent use. Stored at -20°C in a manual defrost freezer for two year without
	detectable loss of activity. Avoid repeated freeze-thaw cycles.
Expiry Date:	24 months



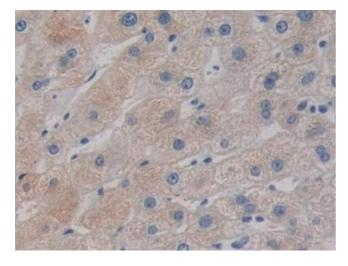
# **Immunohistochemistry**

**Image 1.** Detection of DCLK1 in Human Prostate Tissue using Polyclonal Antibody to Doublecortin Like Kinase 1 (DCLK1)



### **Western Blotting**

Image 2. Detection of Recombinant DCLK1, Human using Polyclonal Antibody to Doublecortin Like Kinase 1 (DCLK1)



# **Immunohistochemistry**

Image 3. Detection of DCLK1 in Human Liver Tissue using Polyclonal Antibody to Doublecortin Like Kinase 1 (DCLK1)

Please check the product details page for more images. Overall 6 images are available for ABIN7436015.