antibodies -online.com





anti-Stanniocalcin 2 antibody (AA 53-294)





\sim			
	IV/E	۱/۱۲	$I \cap V$

Quantity:	100 μL	
Target:	Stanniocalcin 2 (STC2)	
Binding Specificity:	AA 53-294	
Reactivity:	Human	
Host:	Rabbit	
Clonality:	Polyclonal	
Conjugate:	This Stanniocalcin 2 antibody is un-conjugated	
Application:	Western Blotting (WB), Immunohistochemistry (IHC), Immunoprecipitation (IP), Immunocytochemistry (ICC)	

Product Details

Purpose:	Polyclonal Antibody to Stanniocalcin 2 (STC2)	
Immunogen:	Recombinant Stanniocalcin 2 (STC2) corresdonding to Ile53~Gln294 with N-terminal His Tag	
Isotype:	IgG	
Specificity:	The antibody is a rabbit polyclonal antibody raised against STC2. It has been selected for its ability to recognize STC2 in immunohistochemical staining and western blotting.	
Cross-Reactivity:	Mouse	
Purification:	Antigen-specific affinity chromatography followed by Protein A affinity chromatography	


Target Details

Expiry Date:

Target Details		
Target:	Stanniocalcin 2 (STC2)	
Alternative Name:	Stanniocalcin 2 (STC2 Products)	
Background:	STCRP, Stanniocalcin-related protein	
Pathways:	Hormone Activity, ER-Nucleus Signaling, SARS-CoV-2 Protein Interactome	
Application Details		
Application Notes:	Western blotting: 0.5-2 μg/mL Immunohistochemistry: 5-20 μg/mL Immunocytochemistry: 5-20 μg/mL Optimal working dilutions must be determined by end user.	
Comment:	The thermal stability is described by the loss rate. The loss rate was determined by accelerated thermal degradation test, that is, incubate the protein at 37°C for 48h, and no obvious degradation and precipitation were observed. The loss rate is less than 5% within the expiration date under appropriate storage condition.	
Restrictions:	For Research Use only	
Handling		
Format:	Liquid	
Buffer:	0.01M PBS, pH 7.4, containing 0.05 % Proclin-300, 50 % glycerol.	
Preservative:	ProClin	
Precaution of Use:	This product contains ProClin: a POISONOUS AND HAZARDOUS SUBSTANCE which should be handled by trained staff only.	
Storage:	4 °C,-20 °C	
Storage Comment:	Store at 4°C for frequent use. Stored at -20°C in a manual defrost freezer for two year without	


detectable loss of activity. Avoid repeated freeze-thaw cycles.

24 months




Western Blotting

Image 1. Detection of STC2 in Mouse Liver lysate using Polyclonal Antibody to Stanniocalcin 2 (STC2)



Western Blotting

Image 2. Detection of Recombinant STC2, Human using Polyclonal Antibody to Stanniocalcin 2 (STC2)



Western Blotting

Image 3. Detection of STC2 in Mouse Skeletal muscle lysate using Polyclonal Antibody to Stanniocalcin 2 (STC2)